

Technical Application Guide

Philips Essential

LED Bulb 3000K/6500K 230V

Philips Essential LED Bulb is a sustainable green light bulb to ensure direct replacement of GLS bulbs in indoor application.

With latest LED technology, Essential LED Bulb offers over 83% energy saving and lasts 10 years (if lit 2.7 hours per day across 365 days) to save your total investment cost.

From LED chips chosen to the final assembly, different kinds of professional quality control methods are adopted to guarantee the light quality consistency through product lifetime.

The product is professionally designed to endure surge and environmental tests to make sure it can be adapted into different indoor application situations.







Design highlights

- · Form factor is designed as a direct retrofit into A60 fixtures
- · Over 85% energy-saving compared with GLS
- · Long lifetime of 10 years (if lit 2.7 hours per day across 365 days)
- Warm white CCT 3000K and cool daylight CCT 6500K available
- Environmental friendly, no Mercury or any other hazardous substances
- · Low Carbon Footprint







Application areas

The qualified light makes it suitable for general indoor applications such as:

- · Elite shops
- · Corridors / Stairways / Washrooms
- · Lobby / Reception areas
- · Hotel rooms / Bars
- Home

Application notes

- \cdot Operating temperature range is between -20 °C and 45 °C ambient
- Only to apply in dry or damp locations and most of open fixtures with E27 lamp- holders that offer sufficient space (10 mm free air space)
- · Not intended for use with emergency light fixtures or exit lights
- Not intended for enclosed luminaires

Product features

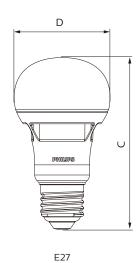
Technical Specifications

Product type	Voltage	Wattage	Cap	Bulb shape	ССТ	Lumen	Luminous	Lifetime	CRI	KSA EEI label
	(V)	(W)			(K)	(Lm)	(=lm/W)	(hours)		label
ESS LEDBulb 4W E27 3000K 230V A60 KSA	220-240V	4.0	E27	A60	3000	300	75	10000	80	С
ESS LEDBulb 4W E27 6500K 230V A60 KSA	220-240V	4.0	E27	A60	6500	310	78	10000	80	С
ESS LEDBulb 6W E27 3000K 230V A60 KSA	220-240V	6.0	E27	A60	3000	490	82	10000	80	С
ESS LEDBulb 6W E27 6500K 230V A60 KSA	220-240V	6.0	E27	A60	6500	510	85	10000	80	С
ESS LEDBulb 8W E27 3000K 230V A60 KSA	220-240V	8.0	E27	A60	3000	610	76	10000	80	С
ESS LEDBulb 8W E27 6500K 230V A60 KSA	220-240V	8.0	E27	A60	6500	640	80	10000	80	С

Dimensions

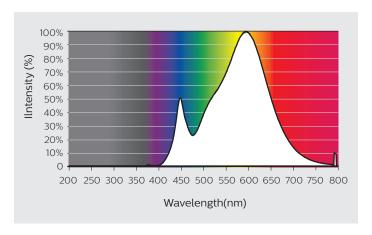
Туре	C typical Overall Length (mm)	D typical Diameter (mm)
ESS LEDBulb 4W E27 3000K 230V A60 KSA	106	60
ESS LEDBulb 4W E27 6500K 230V A60 KSA	106	60
ESS LEDBulb 6W E27 3000K 230V A60 KSA	106	60
ESS LEDBulb 6W E27 6500K 230V A60 KSA	106	60
ESS LEDBulb 8W E27 3000K 230V A60 KSA	106	60
ESS LEDBulb 8W E27 6500K 230V A60 KSA	106	60
ESS LEDBulb 4W B22 3000K 230V A60 KSA	105	60

LEDbulb

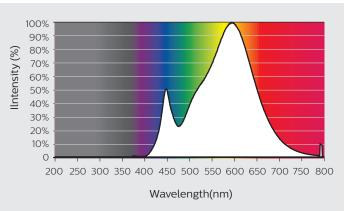


Spectral Power Distribution

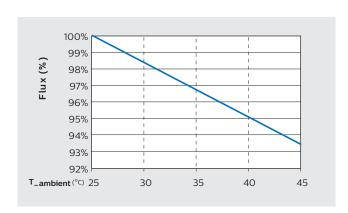
Spectrum Essential LED Bulb 3000K

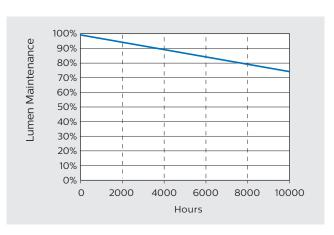



Spectrum Essential LED Bulb 6500K



Temperature







Photometric Diagrams



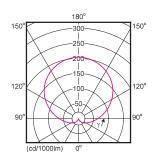
Essential LEDBulb 4W E27 3000K 230V A60

1 x 300 lm

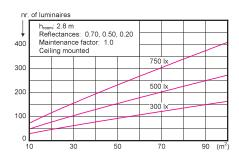
Light output ratio 1.00 Service upward 0.81 Service downward 0.19 CIE flux code 7 26 56 19 100

UGRcen (4Hx8H, 0.25H) 16

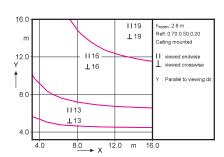
Polar intensity diagram



Quantity estimation diagram



UGR diagram



PHILIPS

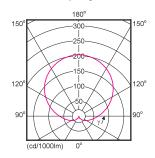
Essential LEDBulb 4W E27 6500K 230V A60

1 x 310 lm

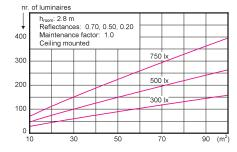
Light output ratio 1.00 Service upward 0.81 Service downward 0.19 CIE flux code 7 26 56 19 100

UGRcen (4Hx8H, 0.25H) 16

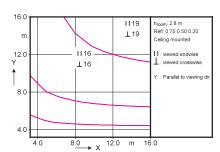
Polar intensity diagram



Quantity estimation diagram



UGR diagram



PHILIPS

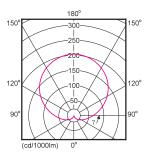
Essential LEDBulb 6W E27 3000K 230V A60

1 x 490 lm

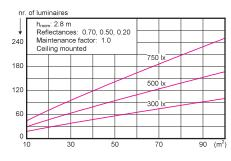
Light output ratio 1.00 Service upward 0.81 Service downward 0.19 CIE flux code 7 26 56 19 100

UGRcen (4Hx8H, 0.25H) 1

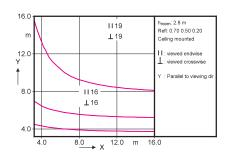
Polar intensity diagram



Quantity estimation diagram



UGR diagram






1 x 510 lm

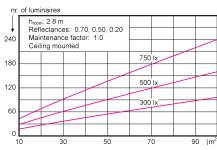
Service upward 0.81 Service downward 0.19 7 26 56 19 100

UGRcen (4Hx8H, 0.25H)

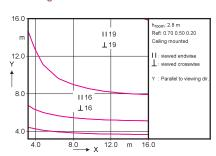
Polar intensity diagram



Quantity estimation diagram



UGR diagram



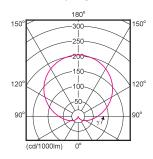
Essential LEDBulb 8W E27 3000K 230V A60

1 x 610 lm

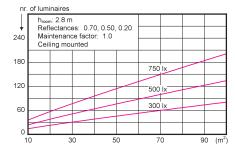
Light output ratio 0.81 Service upward Service downward 0.19 CIE flux code 7 26 56 19 100

UGRcen (4Hx8H, 0.25H) 18

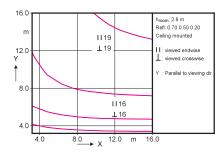
Polar intensity diagram



Quantity estimation diagram



UGR diagram



Essential LEDBulb 8W E27 6500K 230V A60

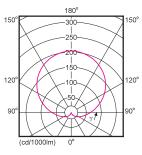
1 x 640 lm

1.00 Light output ratio 0.81 Service upward Service downward 0.19

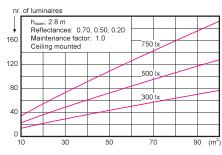
7 26 56 19 100 CIE flux code

UGRcen (4Hx8H, 0.25H) 18

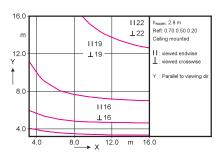
Polar intensity diagram



Quantity estimation diagram

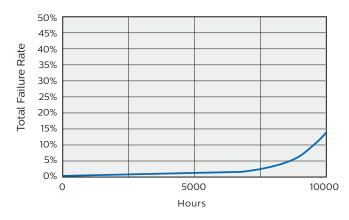


UGR diagram



Lifetime + Sustainability

Failure Rate Curve of Essential LED bulb 3000K/6500K



Essential LED Bulb has a lifetime exceeding 10,000 hours defined as (F50L70), where:

- F50L70, meaning 50% in total of whole population of lamps either fail without light output or lumen maintenance lower than 70% of initial value.
- Lifetime estimation based on the application environment condition: at room temperature (25°C), free air burning, baseup burning position, and at rated voltage.



All rights reserved. Reproduction in whole or in part is prohibited without the prior written consent of the copyright owner. The information presented in this document does not form part of any quotation or contract, is believed to be accurate and reliable and may be changed without notice. No liability will be accepted by the publisher for any consequence of its use. Publication thereof does not convey nor imply any license under patent or other industrial or intellectual property rights.