

Recessed

ClearAppeal 2x4

CAZ up to 7400 lumens

Day-Brite/CFI ClearAppeal LED recessed is a fully luminous aperture luminaire providing modern appeal to architectural spaces. Featuring a regressed aesthetic with balanced glare gradient, ClearAppeal delivers high performing even illumination and high visual comfort. Its architectural style, coupled with controls options, makes ClearAppeal an ideal choice for applications such as office, institutional, and healthcare, where



Project:		
Location:		
Cat.No:		
Туре:		
Qty:		
Notes:		

Base configurations are indicated in blue. Standard configurations are available with all choices, unless otherwise noted.

Ordering guide (standard & wireless controls)

energy savings and customized effect are desired.

Series	Ceiling Type G	Lumens (nominal delivered)	Colo (CRI/	r CCT) —	Lengt	h Di	ente ffus OS	er	Volta	age	_	Drive	r _	Options	
2CAZ ClearAppeal 2x4' gen 3	G Grid	Base configs 42B 4200 48B 4800 Standard configs 38L 38L 3800 43L 4300 48L 4800 54L 5400 60L 6000 74L 7400 Other options may be ordered in increments of 100lm from 3800	840	80 CRI, 3500K 80 CRI, 4000K 80 CRI, 5000K	4 4ft		Di	ffuse mooth)	347	Vo 120	iversal Itage, 0-277V 7V	SDIM	Dimming Step dimming to 40% input power Lutron LDE1, 1% dimming DALI dimming	F1 F2 F2/5W ⁸ F2/6W ⁸ GLR DSC CHIC EM06 ⁴ EM10 ⁴ GTD/E ^{3,5}	3/8" flex, 18ga. 6'; 3 leads include hot, neutral, ground 3/8" flex, 18ga. 6'; 4 leads include 2 hots, neutral, ground 3/8" single flex, 18ga. 6' (for dimmable); 5 leads include hot, neutral, ground, Dim+ / Dim- 3/8" single flex, 18ga. 6' (for dim & EM); 6 leads include 2 hot, neutral, ground, Dim+ / Dim- Fusing, fast blow Quick driver disconnect Chicago Plenum rated Bodine BSL06T3 6W battery pack Bodine BSL10T3 10W battery pack UL924 listed Bodine GTD factory installed on driver input
• FSF424 - 2 • FMA24 - 2 • SWZCS ac • IRT9015 - h	'x4' surfa x4' "F" mo CCESSO nandheld	to 7400Im der separately) ce mount field insta punting frame for N Dries (order separate remote for grouping e required for any S	EMA " arate g and	F" ceiling ly) configur	ation	nbled))							GTD/SNSR ^{3,4,5,6} DAYOCC ⁸ SWZCS ^{1,7,8} RADIO ^{1,7,8} IAOSB ^{1,7,8}	UL924 listed Bodine GTD factory installed between driver & sensor Basic sensor with daylighting & occupancy Interact wireless sensor with integral daylight & occupancy sensing, advanced grouping with dwell time Interact RF sensor for wireless connectivity only, no sensing Interact Pro wireless sensor with occupancy, daylight, & environmental sensing capabilities Antimicrobial Finish

Replacement Lens

• CAZGDS24L - Replacement Lens

CAZGDS24LC - Replacement Control Lens

Footnotes

- 1. Integral controls option dimmable to 5% via wireless wall switch. Non-controls.
- 0-10v dimmable to 1% for Standard configurations, and to 10% for Base configurations. 2. Specify only with -DIM driver option. (Integrated sensor options)
- 2. Specify only with -DIM driver option. (Integrated sensor op
- 3. Not available with 347V.(BSL6/10/14, GTD, nor GLR)
- 4. ER100 not available with Bodine EM battery packs. ER100 only available with sensor options.
- 5. Must be installed in conjunction with a UL1008 device.
- 6. Must be ordered with an integral sensing option.
- 7. Must order IRT9015 Interact commissioning remote with each system order
- 8. Flex with dimming not available with sensors.
- 9. Third party sensors also available, please enquire about options for Lutron Athena, Vive, or others.

Not all product variations listed on this page are DLC qualified. To ensure that a specific model is qualified, visit www.designlights.org/search





example: 2CAZG45L840-4-DS-UNV-DIM-DAYOCC-EM06

CAZ ClearAppeal recessed 2x4

2000 to 7400 lumens

Application

- Ideal for modern offices, institutional, retail, and healthcare applications.
- Modern architectural styling to complementary space.
- Full width luminous lens provides smooth brightness and high visual comfort.
- Directs a controlled amount of light to higher angles to eliminate "cave effect" without creating glare.
- 80 CRI minimum source provides a balanced spectral power distribution.
- Suitable for use with NEMA G (15/16") and NFG (9/16") suspended t-grid ceilings. NEMA F flange ceilings require the FMA24 accessory (ordered separately).

Environment

 Rated for dry or damp locations in operating ambient temperatures 0-30°C (32-86°F). Many luminaire components, such as reflectors, refractors, lenses, sockets, lampholders, and LEDs are made from various types of plastics which can be adversely affected by airborne contaminants. If sulfur based chemicals, petroleum based products, cleaning solutions, or other contaminants are expected in the intended area of use, consult factory for compatibility. Not suitable for natatorium environments.

Construction/Finish

- Robust and durable die-formed embossed steel housing and end caps.
- Molded one-piece acrylic diffuser may be removed without tools for easy replacement.
- T-bar grid clips are built into luminaire end caps for quick and easy installation, no extra parts.
- Sheet metal components are multi-stage phosphate treated for maximum corrosion resistance and finish coat is high reflectance basked white enamel.

Validation

- $\boldsymbol{\cdot}$ cETLus listed for use in damp locations
- Rated for direct contact with insulation (IC)
- CCEA Chicago Plenum listed
- ClearAppeal luminaires are Designlights Consortium® qualified. Please see the DLC QPL list for exact catalog numbers, www.designlights.org/QPL

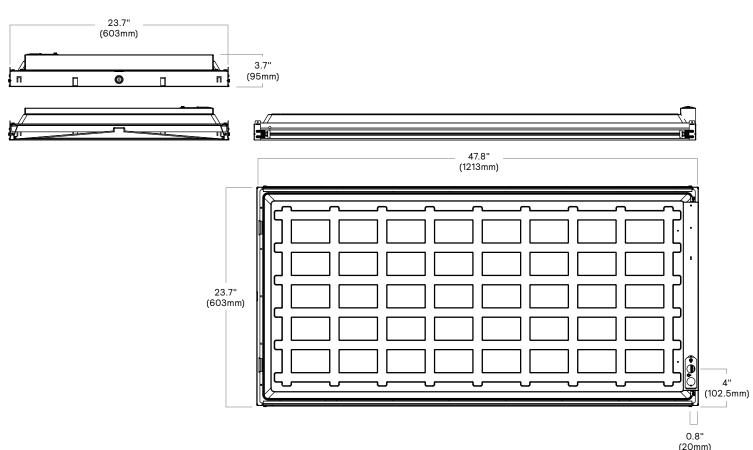
Electrical

- Non-controls Base configurations 0-10V dimmable to 5%.
- Non-controls Standard configurations 0-10V dimmable to 1%.
- Standard configurations with controls options dimmable via wireless switches (see below).
- Predicted L70 lumen maintenance up to 100,000 hours at 25°C ambient for all configurations.
- Emergency battery packs accessible from above. To estimate lumen output in emergency mode, multiply emergency pack wattage by luminaire efficacy, then by 1.10.
- The GTD/E option is used to bypass wall switches and allow luminaire operation on auxiliary power. Generator transfer requires installation in conjunction with a UL1008 listed device.
- The GTD/SNSR option is used to bypass integrated sensor control in the event of utility power loss. Generator transfer requires installation in conjunction with a UL1008 listed device.
- Compliance to CAN ICES-005-A/ NEB-005-A and FCC Part 15-A.

Warranty

• 5 year manufacturer's limited warranty. Visit signify.com/warranties for complete warranty information.

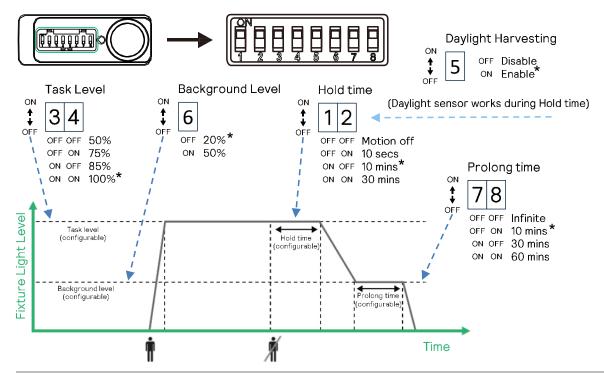
Dimensions



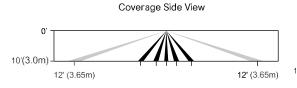
CAZ ClearAppeal recessed 2x4

2000 to 7400 lumens

Configurable Parameters (Dip-switches)



Occupancy Sensing Coverage (ft)

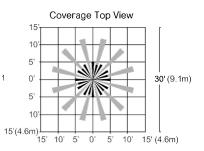


Maximum mounting height 12 ft (3.65 m)

Recommended mounting height 8 - 10 ft (2.5 - 3.0 m)The detection areas for occupancy sensing are defined as:

Minor movement (person moving < 3.0 ft/s or 0.9 m/s)

Major movement (person moving ≥ 3.0 ft/s or 0.9 m/s)



Configurable settings

- Brightness level: 100% ; 90% ; 80% ; 70%
- Daylight harvesting: Enable; Disable
- Hold time: infinite (continuous daylight harvesting)*: 10 sec; 10min; 30 mins
- Background level: 20%; 50%
- Prolong-time: 9 min; 30 min;
 60 min; infinite (light always on)

* Sensor working as "daylight harvesting only". No occupancy detection

CAZ ClearAppeal recessed 2x4

2000 to 7400 lumens

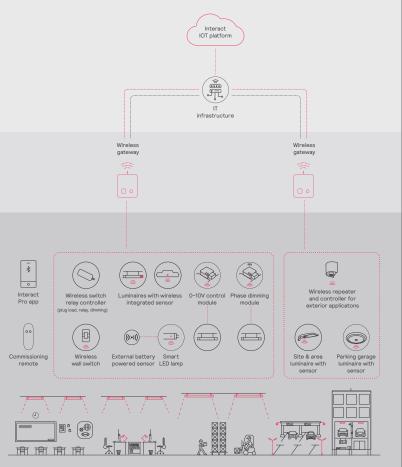
interact			Gatev	
		Standalone	Option 1	Option 2
Dimming, grouping, and zoning		\checkmark	\checkmark	\checkmark
Bluetooth and ZigBee enabled		\checkmark	\checkmark	✓
Motion sensing and daylight harvesting	lotion sensing and daylight harvesting			✓
Integration with 0-10V and phase dimming fixtures	tegration with 0-10V and phase dimming fixtures			✓
Code compliance		\checkmark	\checkmark	 ✓
Granular dimming and dwell time		\checkmark	\checkmark	 ✓
Correlated color temperature (CCT) tuning by switch	New	\checkmark	\checkmark	✓
Support for sensor-based Tunable White luminaires	New	\checkmark	\checkmark	✓
Energy reporting and monitoring			\checkmark	 ✓
Scheduling			\checkmark	✓
Demand response			\checkmark	✓
BMS integration (BACnet)				
Floor plan visualization				✓
IoT sensors for wellness				
IoT Apps for productivity				 ✓

Currently supported maximum system size

To be able to design the lighting system correctly for the customer, it is important to know the prime characteristics of the system, its possibilities and limitations.

System level	
Total number of gateways	Unlimited
Total number of devices	200 per network
Luminaires with integrated sensors	150
• Smart TLEDS	150
Zones + groups	64
Total number of ZGP devices (sensors and switches)	50
• Sensors	30
• Switches	50
Group level	
Recommended number of lights	40 (maximum 150)

Recommended number of lights	40 (maximum 150)
Number of ZGP devices	5
Number of scenes	16



CAZ ClearAppeal recessed 2x4 2000 to 7400 lumens

Wireless controls options

Interact

- SWZCS is a connected sensor with integral occupancy and daylight sensing and supports wireless mesh connectivity.
- The sensor works in the standalone mode (similar to SpaceWise) when configured without a gateway or in a cloud connected mode if a compatible gateway is used.
- Interact includes an App, a portal and a broad portfolio of wireless luminaires, lamps and retrofit kits all working on the same system.
- Startup is implemented via Interact Pro App (Android or iPhone) & BlueTooth connectivity. The App provides flexibility to choose between a gateway or non gateway mode for setup.
- Setup with the gateway requires wired internet access to the gateway. It is possible to add a gateway at a later point.
- Prepare project configuration steps remotely and use IRT9015 remote on-site to identify and group devices together.

Compatible with:

- SWS200 & UID8465 wireless scene switch
- Battery powered IP42 presence sensor OCC sensor IA CM WH 10/1
- Battery powered IP42 presence & daylight sensor OCC-DL sensor IA CM IP42 WH
- LCN3110: battery powered IP65 presence sensor, OCC sensor IA CM IP65W
- LCN3120: battery powered IP65 presence & daylight sensor, OCC-DL sensor IA CM IP65 WH
- For more information on Interact visit: interact-lighting.com/interactproscalablesystem

Radio only sensor (RA or RADIO)

- Integral RA or RADIO only sensor simply enables wireless mesh connectivity to the luminaire without any occupancy or daylight sensing.
- Ideal for applications where sensing functionality is managed by other Interact devices and the luminaire only needs to have wireless connectivity.
- Interact includes an App, a portal and a broad portfolio of wireless luminaires, lamps and retrofit kits all working on the same system.
- Startup is implemented via Interact Pro App (Android or iPhone) & Bluetooth connectivity. The App provides flexibility to choose between a gateway or non-gateway mode for setup.
- Setup with the gateway requires wired internet access to the gateway. It is possible to add a gateway at a later point.
- Prepare project configuration steps remotely, identify and group devices together onsite.
- Compatible with SWS200 and UID8465 wireless scene switch, wireless Occ sensor (OCC SENSOR IA CM IP42 WH 10/1) and wireless Day/Occ sensor (OCC MULTI SENSOR IA CM WH 10/1).
- For more information on Interact visit: interact-lighting.com/interactproscalablesystem

SofTrace shown with integral sensor



Sensor bundle (IAOSB or SB)

- A wireless IoT connected lighting solution for large enterprises that span across multiple floors, buildings and require multiple gateways.
- View all your projects under one dashboard and easily compare insights from multiple projects in one view.
- Compatible with SWS200 wireless scene switch, wireless Occ sensor (OCC SENSORIA CM IP42 WH 10/1) and wireless Day/Occ sensor (OCC MULTI SENSOR IA CM WH 10/1) and wireless Occupancy or Daylight & Occupancy sensors available.• Use Interact software and insights to increase building efficiency, achieve building wide integration and optimize space through occupancy analytics.
- IAOSB or SB option in addition to occupancy and daylights sensing supports advanced IoT capabilities, such as people estimation analysis, desk level temperature & humidity sensing, noise classification, and BLE beacon.
- Requires compatible Gateway and internet connectivity for commissioning.
- For more information, visit: interact-lighting.com/interactproscalablesystem

Emergency Options (ER100)

- Power Sensing (factory default) Recommended UL924 option requires unswitched power sense line, absence of voltage on the normal circuit triggers luminaire to 100% output.
- Power Interruption Detection (field option) Detects AC power interruption >30ms triggers 90 minute emergency mode with luminaire at 100% output.

Interact supported sensor option codes across Genlyte Solutions product lines

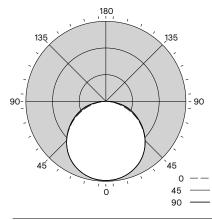
	Evokit	Day-Brite	Ledalite	Lightolier
ZigBee + Bluetooth + Sensing	SWZCS	SWZCS	CS	SBA accessory (external)
ZigBee + Bluetooth	RADIO	RADIO	RA	RA
ZigBee + Bluetooth + Sensing + Environmental data	IAOSB	IAOSB	SB	SB
ZigBee + Highbay + Sensing	-	SWZCSH	-	-

CAZ ClearAppeal recessed 2x4 2000 to 7400 lumens

Photometry

2CAZG48L840-4-DS-UNV-DIM

Luminaire Lumens	4832
Luminaire Efficacy Rating (LER)	130
Total Luminaire Watts	37.1
Spacing Criterion (0-180)	1.30
Spacing Criterion (90-270)	1.30



Cande	la Distr	ibutior				Flux
	0	45	90	135	180	Lumens
0	1583	1583	1583	1583	1583	
5	1577	1575	1576	1579	1581	150
15	1534	1533	1533	1534	1534	433
25	1442	1439	1439	1439	1442	664
35	1300	1297	1298	1299	1301	812
45	1106	1105	1108	1110	1111	854
55	868	870	879	887	890	786
65	602	609	628	646	654	622
75	318	338	375	407	419	392
85	75	101	112	114	112	120
90	0	0	0	0	0	

Pc 80					70			50		0		
Pw		70	50	30	10	70	50	30	50	30	10	0
RCR	0	119	119	119	119	116	116	116	111	111	111	100
ĕ	1	108	103	99	95	105	101	97	97	93	90	83
	2	98	89	82	76	95	88	81	84	78	74	68
	3	89	78	70	63	87	77	69	74	67	61	57
	4	81	69	60	53	79	68	59	65	58	52	48
	5	75	62	52	46	73	60	52	58	51	45	42
	6	69	55	46	40	67	54	46	53	45	39	36
	7	64	50	41	35	62	49	41	48	40	34	32
	8	59	46	37	31	58	45	37	44	36	31	28
	9	56	42	33	28	54	41	33	40	33	28	25
	10	52	39	31	25	51	38	30	37	30	25	23

/m²) 0 180

2452

2422

2416

2526

2006

 * Based on a floor reflectance of 0.2

Zonal Lum	0-30 1247 25.8% 25.8 0-40 2059 42.6% 42.6 0-60 3699 76.6% 76.6 0-90 4832 100.0% 100.0%			Avg. L	uminanc	e (cd/m²)
Zone	Lumens	%Fixture	%Lamp		0	90
0-30	1247	25.8%	25.8%	45	2439	2446
0-40	2059	42.6%	42.6%	55	2362	2390
0-60	3699	76.6%	76.6%	65	2221	2317
0-90	4832	100.0%	100.0%	75	1917	2261
0-180	4832	100.0%	100.0%	85	1340	2011

Pho	otome	etrv	Data

Nominal CRI & CCT	с	RI 80, 3500	К	с	RI 80, 4000	К		
	Nominal Lumen Package (Im)	Watts (W)	Flux (Im)	Efficacy (LPW)	UGR	Flux (Im)	Efficacy (LPW)	UGR
2CAZG38LXXX-4-DS	3800	28.7	3,593	125.0	19.7	3,799	132.2	19.8
2CAZG43BXXX-4-DS	4300	32.6	4,138	126.8	20.1	4,284	131.3	20.3
2CAZG43LXXX-4-DS	4300	33.4	4,230	126.7	20.2	4,376	131.1	20.3
2CAZG48BXXX-4-DS	4800	37.1	4,685	126.3	20.6	4,832	130.3	20.7
2CAZG48LXXX-4-DS	4800	37.1	4,685	126.3	20.6	4,832	130.3	20.7
2CAZG54LXXX-4-DS	5400	41.7	5,247	125.7	21.0	5,393	129.3	21.1
2CAZG74LXXX-4-DS	7400	58.4	7,196	123.2	22.1	7,342	125.7	22.1

© 2025 Signify Holding. All rights reserved. The information provided herein is subject to change, without notice. Signify does not give any representation or warranty as to the accuracy or completeness of the information included herein and shall not be liable for any action in reliance thereon. The information presented in this document is not intended as any commercial offer and does not form part of any quotation or contract, unless otherwise agreed by Signify.



Signify North America Corp. 400 Crossing Blvd, Suite 600 Bridgewater, NJ 08807 Telephone: 800-555-0050

Signify Canada Ltd. 281 Hillmount Road, Markham, ON, Canada L6C 2S3 Telephone: 800-668-9008

All trademarks are owned by Signify Holding or their respective owners.