

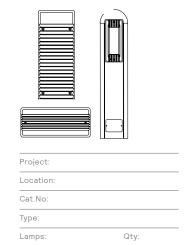
by (s) ignify

Landscape

94 Line

942 and 943 Step and Aisle Lights

The Gardco 942 and 943 recessed aisle lights are architecturally styled luminaires precisely constructed of die cast aluminum. The horizontally mounted 942 and vertically mounted 943 were specifically designed to incorporate long-life compact fluorescent lamps and low wattage H.I.D. sources to 100W. A field adjustable junction box further enhances its design flexibility. Self-compensating silicone gasketing completely excludes moisture, insects and contaminants. A choice of (3) architecturally designed faceplates allows for a variety of applications. The ribbed guard option offers vandal protection for glass lenses.



example: 942EMCD/C26QFPG120BLPF

Notes:

Ordering Guide

Prefix	Wall Type	Wattage	Faceplates	Voltage	Finish	Options
942 Horizontal 943 Vertical 943B25 943 Mounted in 25" Bollard 943B40 943 Mounted in 40" Bollard NOTE: Back housings for concrete pour applications (Types C) are available for pre-shipment. Contact factory for details.	D Drywall Not suitable for concrete pour applications. Also, if insulating material is present, it must be kept at least 3" away from luminaire. Type D units are thermally protected. C Concrete Pour Suitable for concrete pour applications only. NOTE: WALL TYPE applies to 942 and 943 only. Omit for 943B25 and 943B40.	D Type 35 HPS¹ 50 HPS 50 MH⁴ (2)13TF 26QF².³ (2)26QF².³ 32TRF².³ 42TRF².³ C Type and 943B25/B40 35 HPS¹ 50 HPS 70 HPS 100 HPS 50 MH⁴ 70 MH⁴ (2)13TF 26QF².³ (2)26QF².³ 32TRF².³ (2)100INC¹	P42 LV Louver DG Diffuse Glass PG Prismatic Glass RGD Ribbed Guard with Diffuse Glass RGP Ribbed Guard with Prismatic Glass 943 LV Louver DG Diffuse Glass RGD Ribbed Guard with Diffuse Glass	120 277 UNIV⁵	BLP Black Paint BRP Bronze Paint WP White Paint NP Natural Aluminum Paint OC Optional Color Paint Specify RAL designation ex: OC-RAL7024. SC Special Color Paint Specify. Must supply color chip.	F Fusing TP Tamper resistant screws

Enter the order code into the appropriate box above. Omit WALL TYTPE for 943B25 and 943B40. Note: Gardco reserves the right to refuse a configuration. Not all combinations and configurations are valid. Refer to notes below for exclusions and limitations. For questions or concerns, please consult the factory.

TF - Twin Tube Fluorescent QF - Quad Tube Fluorescent TRF - Triple Tube Fluorescent MH - Metal Halide HPS - High Pressure Sodium INC - Incandescent

- 1. 120V only.
- 2. Suitable for -20°F starting temperature.
- 3. 26QF, 32TRF and 42TRF types feature an electronic fluorescent ballast that accepts 120V through 277V, 50hz or 60hz input.
- 4. Features a pulse start metal halide ballast.
- 5. 26QF, 32TRF and 42TRF types feature an electronic fluorescent ballast that accepts 120V through 277V, 50hz or 60hz input. Specify "UNIV" for 120V through 277V on these wattages.

94 Line 942 and 943 Step and Aisle Lights

Specifications

GENERAL

The Gardco 942 and 943 recessed aisle lights are architecturally styled luminaires precisely constructed of die cast aluminum. The horizontally mounted 942 and vertically mounted 943 are specifically designed to incorporate longlife compact fluorescent lamps and low wattage H.I.D. sources to 100W. A field-adjustable junction box further enhances its design flexibility. Selfcompensating silicone gasketing completely excludes moisture, insects and contaminants. A choice of (3) architecturally designed faceplates allows for a variety of applications. The ribbed guard option offers vandal protection for glass lenses.

FACEPLATE

All faceplates are constructed of one piece die cast aluminum and are secured to the housing with two (2) recessed and captive hex head socket screws. Integral spring clips ensure positive grounding. Self-compensating single-piece silicone gasketing completely seals the luminaire and allows for varying wall thicknesses.

LOUVER

Die cast louvers span the entire length of the faceplate, providing for vandal resistance and glare control.

DIFFUSE GLASS

The faceplate includes a 3/16" thick diffuse white opal flat tempered glass lens. The lens is internally sealed and mounted and provides a soft, uniform glow.

PRISMATIC GLASS

A 3/8" thick prismatic glass lens, internally sealed and mounted, refracts light forward and downward.

RIBBED GUARD

90° die cast louvers span the entire length of the faceplate over either a prismatic (942 only) or diffuse glass lens.

HOUSING

The housing is corrosionresistant die cast aluminum.

J-BOX

The field convertible junction box is die cast aluminum. It is shipped factory-mounted to the back of housing. The box can be easily positioned on the bottom of the luminaire via two (2) phillips head screws. Each J-box includes three (3) threaded openings (one on each side and one on the bottom) that accommodate 3/4" conduit.

ELECTRICAL:

FLUORESCENT UNITS: High power factor ballast is provided standard.

HID UNITS:

Magnetic high power factor ballast is supplied standard.

INCANDESCENT UNITS: Luminaires are provided with a medium base socket with nickel plated screw shell. Finish: Each standard color luminaire receives a fade and abrasion resistant, electrostatically applied, thermally cured, triglycidal isocyanurate (TGIC) textured polyester powdercoat finish. Standard colors include bronze (BRP), black (BLP), white (WP), and natural aluminum (NP). Consult factory for specifications on custom colors.

LABELS

All luminaires bear either UL or CUL (where applicable) Wet Location labels.

WARRANTY

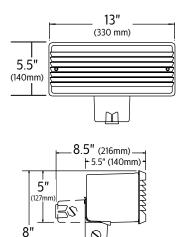
5 year limited warranty. See signify.com/warranties for complete details and exclusions.

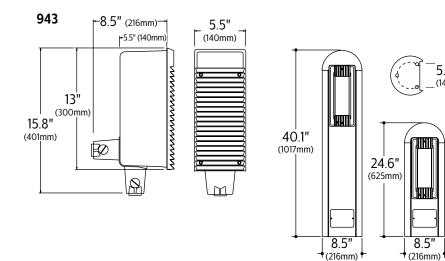
942 and 943 Step and Aisle Lights 94 Line

Dimensions

942

(203mm)







5.5" (140mm)

8.5

943B25

943B40