LIGHTOLIER

by (s) ignify

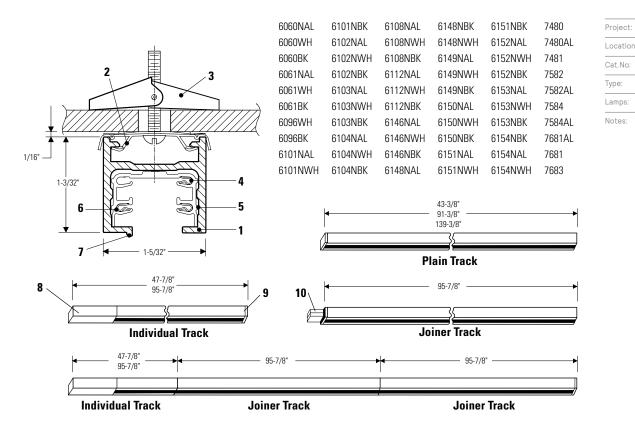
Track Lighting

Lytespan

6101 Advent 1 & 2 Circuit Track



Qty:



Finishes	Individual Track		Joiner Track	Plain Track		
	4' Catalog No.	8' Catalog No.	8' Catalog No.	4' Catalog No.	8' Catalog No.	12' Catalog No.
Matte White Matte Black Aluminum	6101NWH 6101NBK 6101NAL	6102NWH 6102NBK 6102NAL	6103NWH 6103NBK 6103NAL	6104NWH 6104NBK 6104NAL	6108NWH 6108NBK 6108NAL	6112NWH 6112NBK 6112NAL

Features

- 1. Advent Lytespan Track: 6063-T5 Aluminum 0.070" wall thickness.
- 2. Track Mounting Clips: 0.024 Spring steel, in black or white; order separately.
- 3. Toggle Bolt & Screws: furnished with track units.
- 4. Conductor (3): 20A current carrying capacity.
- 5. Insulating Liner: 0.040" wall, thermoplastic.
- 6. Neutral Conductor: on bead side of track.
- 7. Polarity Bead: identifies the neutral conductor.
- 8. Live End: molded thermoplastic. Includes contacts for power supply leads.
- 9. Dead End Cover: molded thermoplastic.
- 10. Mini Coupler: connects track units mechanically and electrically.

Mechanical

Track units plug together and lock securely to prevent accidental separation. Track units can be field cut.

Finish

All painted finishes are baked enamel.

Mounting

Track may be surface mounted to ceilings or walls. The track may be stem mounted. The track is not intended to be cable mounted. The track can also be recessed, see Specification Sheet 7515.

Electrical

Two circuits individually controllable, rated 20 amps. at 120 volts 60 Hz per track circuit (40 amps total for the two circuits), when supplied by a 120/240 volt, 60-Hz, single phase 3-wire branch circuit with a grounded neutral. The track is polarized and continuously grounded throughout.

Electrical (continued)

Electrical conductors are concealed in a insulating liner. Lytespan lighting units attach to the track at any point and can be adjusted to operate on either track circuit. Not intended for use with a power cord or a convenience receptacle adapter. Magnetic and electronic transformers require different dimmer controls. Use the proper control device on the track. Caution should be used when operating dimming controls on 3 wire circuiting (the neutral conductor may overload). For additional information on dimming, call 1-800-833-3664. All wiring must be in accordance with National and Local Codes.

Labels

cUL, IBEW.



6101 Lytespan

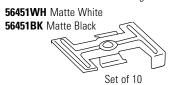
Advent 1 & 2 Circuit Track

Track Mounting and Power Feed Systems

Track Mounting Clips

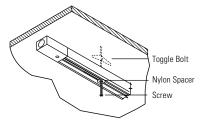
Recommended: 2 clips per 2' & 4' track, 3 clips per 8' and 12' track units, order separately. Attaches to track at any point. Clip is nylon coated. Spaces track 1/16" from ceiling.

Not recommended for wall mounting.



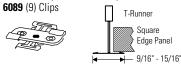
Direct Mounting

Toggle bolts and nylon insulators are furnished with Track, two per 2' and 4' track, three per 8' and 12' track. Mount through existing holes in track. Top of track sits flush to mounting surface. Recommended for wall and ceiling mounting.

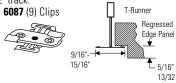


Grid Ceiling Mounting Clips

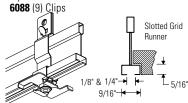
Square Edge Panels and 9/16- 15/16" T-Bars Clip is supplied assembled. Mounts onto T-Bars by rotating clips. Use two per 2' and 4' track, three per 8', and four per 12' track.



Regressed Edge Panels and 9/16"- 15/16" T-Bar Clip is supplied assembled. Mounts easily onto T-Bars by rotating clips. Use two per 2' and 4' track, three per 8', and four per 12' track.



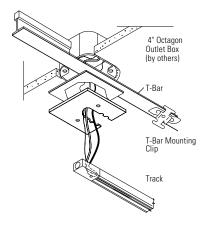
Slotted Grid Ceilings such as Donn Fineline and Chicago Metalic Ultraline 3500 and 3600. Use two per 2' and 4' track, three per 8', and four per 12' track.



Grid Ceiling Canopy Kit

Mounts to a 4" or 3" octagonal outlet box. Use two per 2' or 4' track, three per 8" and 12' track. When making a run of track don't exceed 4' between stems. Includes a special outlet box to fit onto runners. Power can be fed to Feed Track, Live End, "L", "T", "X", and In-Line connectors. Mounts along runner or at the intersection of runners.

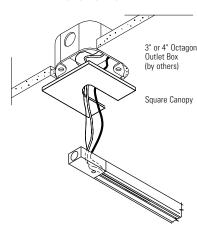
6096WH Matte White **6096BK** Matte Black



End Feed Canopy Kit

Mounts directly Live End, 'L', 'T', X', In-Line and Variable Angle Connectors. Mounts to a 4" or 3" octagonal outlet box. For track installed with mounting clips or direct mounted. Canopy is 3/32" thick and 4-1/2" square.

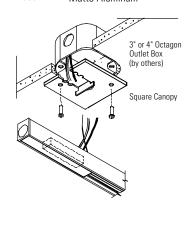
6060WH Matte White 6060BK Matte Black 6060NAL Matte Aluminum



Floating Canopy Kit

Mounts to a 4" or 3" octagonal outlet box. Canopy is positioned anywhere along track, up to 4' from edge of track extrusion. Power can be fed to Live End, 'L', 'T', X', In-Line and Variable Angle Connectors. Mount track using track mounting clips. Canopy is 3/32" thick and 4-1/2" square.

6061WH Matte White 6061BK Matte Black 6061NAL Matte Aluminum



6101 Lytespan

Advent 1 & 2 Circuit Track

Track Mounting and Power Feed Systems

Stem Mounting Kits

Mounts to a 4" or 3" octagon outlet box. Use two per 2' and 4' track, three per 8' and 12' track. When making a run of track do not exceed 4' between stems. Use additional stems for additional support. Power is fed to the track with the stem closest to the track feed-in point. For power feed to Feed Track and Live End, "L", "T", "X", In-line, and Variable Angle Connectors. Stem can be field cut.

Not recommended for wall mounting.

Stem mounts to track 18" Stem 48" Stem not feed connector.

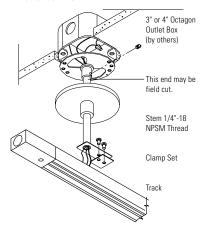
Actual length from

 ceiling to top of track:
 17 3/8"
 47 3/8"

 Matte White
 7584
 7586

 Matte Black
 7683
 7681

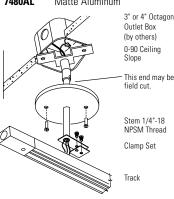
 Matte Aluminum
 7584AL
 7681AL



Swivel Stem Mounting Kits

Adjusts from 0 to 90. Mounts to a 4" or 3" octagon outlet box. Use two per 2' and 4' track, three per 8' and 12' track. When making a run of track do not exceed 4' between stems. Use additional stems for additional support. Power is fed to the track with the stem closest to the track feed-in point. For power feed to Feed Track and Live End, "L", "T", "X", In-line, and Variable Angle Connectors. Can be field cut. 48" stem. Not recommended for wall mounting. Stem mounts to track not feed connector.

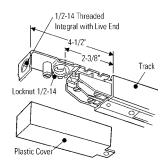
7480 Matte White7481 Matte Black7480AL Matte Aluminum



Live End

Energizes Track from the beginning of a run. is included with Individual Track Units. Use with plain track units.

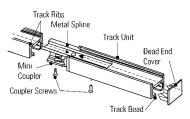
6148NWH Matte White 6148NBK Matte Black 6148NAL Matte Aluminum



Mini-Coupler

Used to connect two pieces of track together mechanically and electrically. *Power cannot be fed to the Mini-Coupler.* It is included with Joiner Track Units.

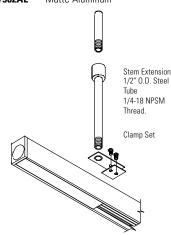
6149NWH Matte White 6149NBK Matte Black 6149NAL Matte Aluminum



Stem Extension Kit

Mounts to any stem kit to extend its length by 48". Cannot be field cut.

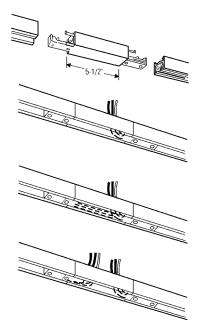
7582 Matte White 7680 Matte Black 7582AL Matte Aluminum



In-Line Connector

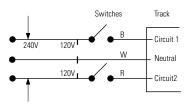
Permits power feed between track units in a straight run of track. The In-Line Connector is polarized and pre-wired. KO permits direct feed with electrical connector.

6154NWH Matte White 6154NBK Matte Black 6154NAL Matte Aluminum

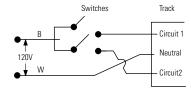


Wiring Diagram

(3) wire two circuit 120/240, 60Hz single phase with grounded neutral. Maximum load. 2400W (incand.) 20 amp per track circuit, 4800W 40 amps total.



120V 60Hz single branch circuit, 20 amp supply. Maximum load, 2400W (incand.) distributed between track circuits.



6101 Lytespan

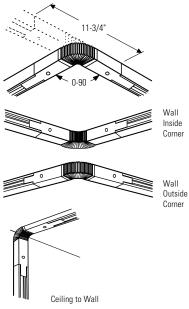
Advent 1 & 2 Circuit Track

Track Mounting, Power Feed Systems and Mounting Patterns

Variable Angle Connector

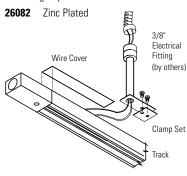
The Variable Angle Connector is pre-wired and polarized. It contains a nut with a thread 1/2"-14 to accept a 3/8" (trade sized) electrical connector. Flexes in all directions.

6153NWH Matte White **6153NBK** Matte Black **6153NAL** Matte Black



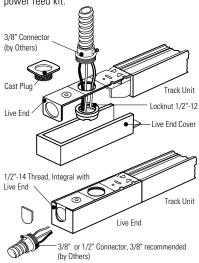
Floating Invisible Feed

Can be mounted anywhere along the track at a maximum distance of 4' from edge of track extrusion. Accepts conduit or cable with 3/8" or 1/2" electrical connector (by others). Can be used with Live End, "L", "T", "X", and In-Line and Variable Angle connectors. Use Track Mounting Clips to mount the track.



Direct Feed into Connectors

The Live End, "L", "T", "X", In-line, and Variable Angle Connectors contain a nut with a 1/2"-14 thread to accept a 3/8" or 1/2" (trade size) electrical connector, 3/8" connector recommended. Does not require a separate power feed kit.

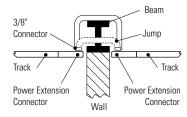


Power Extension Connector

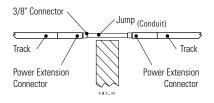
Replaces Dead End Cover at end of track to permit power continuity around structural obstacles to another track section. Accepts same power feed-in kits as Live End.

6146NWH Matte White 6146NBK Matte Black 6146NAL Matte Aluminum

Over Beam or Through Beam



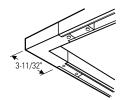
Through Wall or Column



"L" Connector

The "L" connector is polarized and pre-wired. It may be rotated for right angle or left angle turn. KO permits direct feed with electrical connector.

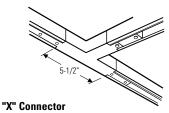
6150NWH Matte White **6150NBK** Matte Black **6150NAL** Matte Aluminum



"T" Connector

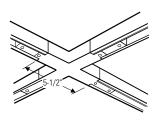
The "T" connector is not pre-wired or polarized. Used to make "T" pattern with track. 12 ga. copper jumper wires supplied to make all necessary connections. KO permits direct feed with electrical connector.

6151NWH Matte White 6151NBK Matte Black 6151NAL Matte Aluminum



The "X" connector is not pre-wired or polarized. Used to make "X" pattern with track. 12ga. copper jumper wires supplied to make all necessary connections. KO permits direct feed with electrical connector.

6152NWH Matte White 6152NBK Matte Black 6152NAL Matte Aluminum



(s) ignify

© 2020 Signify Holding. All rights reserved. The information provided herein is subject to change, without notice. Signify does not give any representation or warranty as to the accuracy or completeness of the information included herein and shall not be liable for any action in reliance thereon. The information presented in this document is not intended as any commercial offer and does not form part of any quotation or contract, unless otherwise agreed by Signify.

Signify North America Corporation 200 Franklin Square Drive, Somerset, NJ 08873 Telephone 855-486-2216 Signify Canada Ltd. 281 Hillmount Road, Markham, ON, Canada L6C 2S3 Telephone 800-668-9008

All trademarks are owned by Signify Holding or their respective owners.