



# Perfect sparkle, reliable life

## MASTERColour CDM-T Elite MW

The medium wattage lighting system that gives superior, longer-lasting white light for both indoor and outdoor use

#### **Benefits**

- · High quality sparkling white light
- · Highest energy saving and lowest cost of ownership
- Reduced energy consumption/CO<sub>2</sub> emission
- · Dimmable

#### **Features**

- · Very high-quality white light with excellent colour rendering
- · Long reliable lifetime combined with highest system efficacy
- $\cdot$  New socket design makes lamp extremely compact and improves efficiency
- · New electronic gear platform

## **Application**

- Outdoor; floodlighting of buildings and other interesting structures. Illumination of roads and pedestrian areas, public spaces, car parks, petrol stations etc.
- · Indoor; larger (high-bay) retail outlets, warehouses, manufacturing facilities etc.

### **Warnings and Safety**

- Use only in totally enclosed luminaire, even during testing, except for protected versions with PGZX18 cap, which are designed for open luminaires (IEC61167, IEC 62035, IEC60598)
- The luminaire must be able to contain hot lamp parts if the lamp ruptures
- · Use only with electronic control gear
- · Control gear must include end-of-life protection (IEC61167, IEC 62035)
- A lamp breaking is extremely unlikely to have any impact on your health. If a lamp breaks, ventilate the room for 30 minutes and remove the parts, preferably with gloves. Put them in a sealed plastic bag and take it to your local waste facilities for recycling. Do not use a vacuum cleaner.

# **MASTERColour CDM-T Elite MW**

## Versions

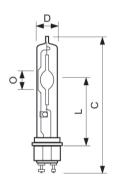




LPPR D-CDM-T PGZ18 TMW28 CL

LPPR D-CDM-T 0001

# Dimensional drawing



Product	D	D	С		
CDM-T Elite 210W/930 PGZ18.1CT/12	29 mm	1.1 inch	28 mm	188 mm	186 mm
CDM-T Elite 315W/942 PGZ18.1CT/12	29 mm	1.1 inch	28 mm	188 mm	186 mm
CDM-TP MW 210W/930 PGZX18.1CT/12	1.5 inch	38 mm	193 mm		
MASTERC CDM-TMW Elite 210W/942 1CT	29 mm	1.1 inch	28 mm	188 mm	186 mm

General Information	
Operating Position	UNIVERSAL
Controls and Dimming Dimmable	No
Mechanical and Housing	
Bulb Finish	Clear

## **General Information**

Order Code	Full Product Name	Cap-Base
13950800	MASTERColour CDM-TMW Elite 210W/930 1CT	PGZ18
54803400	MASTERC CDM-TMW Elite 315W/942 1CT	PGZ18

Order Code	Full Product Name	Cap-Base
13952200	MASTERColour CDM-TMW Elite 210W/942 1CT	PGZ18
13954600	CDM-TP MW 210W/930 PGZX18.1CT/12	PGZX18

# Light Technical (1/2)

	Chromaticity Chromaticity		Color					
		Coordinate X	Coordinate Y		Correlated Color	rendering	Luminous Efficacy	Luminous Efficacy
Order Code	Full Product Name	(Nom)	(Nom)	Color Designation	Temperature (Nom)	index (CRI)	(Rated) (Min)	(rated) (Nom)
13950800	MASTERColour CDM-TMW Elite	0.434	0.398	Warm White (WW)	3000 K	90	105 lm/W	114 lm/W
	210W/930 1CT							

# **MASTERColour CDM-T Elite MW**

		Chromaticity	Chromaticity			Color		
		Coordinate X	Coordinate Y		Correlated Color	rendering	Luminous Efficacy	Luminous Efficacy
Order Code	Full Product Name	(Nom)	(Nom)	Color Designation	Temperature (Nom)	index (CRI)	(Rated) (Min)	(rated) (Nom)
54803400	MASTERC CDM-TMW Elite	0.371	0.366	Cool White (CW)	4200 K	93	105 lm/W	112 lm/W
	315W/942 1CT							
13952200	MASTERColour CDM-TMW Elite	0.371	0.366	Cool White (CW)	4200 K	92	98 lm/W	108 lm/W
	210W/942 1CT							
13954600	CDM-TP MW 210W/930	0.434	0.398	Warm White (WW)	3000 K	90	101 lm/W	111 lm/W
	PGZX18.1CT/12							

## Light Technical (2/2)

Order Code	Full Product Name	Luminous Flux
13950800	MASTERColour CDM-TMW Elite 210W/930 1CT	24,000 lm
54803400	MASTERC CDM-TMW Elite 315W/942 1CT	35,500 lm

Order Code	Full Product Name	Luminous Flux
13952200	MASTERColour CDM-TMW Elite 210W/942 1CT	23,000 lm
13954600	CDM-TP MW 210W/930 PGZX18.1CT/12	23,300 lm

## Operating and Electrical

			Power
Order Code	Full Product Name	Voltage (Nom)	Consumption
13950800	MASTERColour CDM-TMW Elite	100 V	210.0 W
	210W/930 1CT		
54803400	MASTERC CDM-TMW Elite	100 V	315.9 W
	315W/942 1CT		

			Power
Order Code	Full Product Name	Voltage (Nom)	Consumption
13952200	MASTERColour CDM-TMW Elite	98 V	210.0 W
	210W/942 1CT		
13954600	CDM-TP MW 210W/930	100 V	210.0 W
	PGZX18.1CT/12		

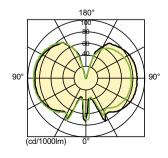
## Mechanical and Housing

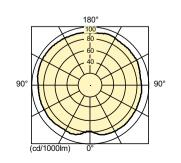
Order Code	Full Product Name	Bulb Shape
13950800	MASTERColour CDM-TMW Elite 210W/930 1CT	TMW28
54803400	MASTERC CDM-TMW Elite 315W/942 1CT	TMW28

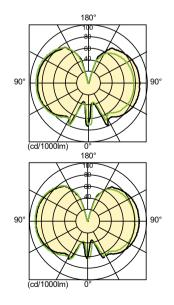
Order Code	Full Product Name	Bulb Shape
13952200	MASTERColour CDM-TMW Elite 210W/942 1CT	TMW28
13954600	CDM-TP MW 210W/930 PGZX18.1CT/12	T12

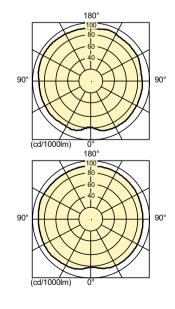
## **Approval and Application**

Order Code Full Product Name kWh/1000 h Content (Ma 13950800 MASTERColour CDM-TMW Elite 210 kWh 24 mg			<b>Energy Consumption</b>	Mercury (Hg)
	rder Code I	e Full Product Name	kWh/1000 h	Content (Max)
210W/930 1CT	3950800 I	MASTERColour CDM-TMW Elite	210 kWh	24 mg
	-	210W/930 1CT		
54803400 MASTERC CDM-TMW Elite 316 kWh 25 mg	4803400 I	MASTERC CDM-TMW Elite	316 kWh	25 mg
315W/942 1CT		315W/942 1CT		
13952200 MASTERColour CDM-TMW Elite 210 kWh 23 mg	3952200 I	MASTERColour CDM-TMW Elite	210 kWh	23 mg
210W/942 1CT		210W/942 1CT		
13954600 CDM-TP MW 210W/930 210 kWh 23.7 mg	3954600	CDM-TP MW 210W/930	210 kWh	23.7 mg
PGZX18.1CT/12		PGZX18.1CT/12		









# **MASTERColour CDM-T Elite MW**



© 2023 Signify Holding All rights reserved. Signify does not give any representation or warranty as to the accuracy or completeness of the information included herein and shall not be liable for any action in reliance thereon. The information presented in this document is not intended as any commercial offer and does not form part of any quotation or contract, unless otherwise agreed by Signify. All trademarks are owned by Signify Holding or their respective owners.