



# Most reliable standard, energy-efficient solution

# HF-Selectalume II for TL5 lamps

HF-Selectalume II TL5 is the most cost-effective, reliable and outstanding solution for fluorescent lamps. These ballasts are part of an overall high-efficiency lighting system that may help you or your customers to achieve any international or local energy code you need to comply with. HF-Selectalume II TL5 ballasts are the ideal choice for a broad range of new construction and retrofit applications within the commercial sector, including general surface mounting or office lighting, parking garages, warehouses, waterproof and other applications.

## **Benefits**

- Exceptional energy efficiency with striation-reduction technology in lighting systems at lower temperatures
- · Maximum reliability in system operation
- Multi-power technology for precise operation of multiple lamp types of various wattages

### **Features**

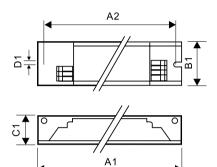
- · Highest CELMA Energy Efficiency Index A2 BAT\*
- · Complies with CE, ENEC, EL, CCC marks of conformity
- Average nominal service lifetime over 85,000 hours (at Ta 50°C) with a failure rate  $\leq$  0.1 % per 1,000 hours)
- Optimized lamp preheating for min. 50,000 On/Off switch operations without replacement of lamps

# HF-Selectalume II for TL5 lamps

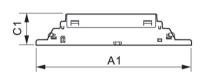
# **Application**

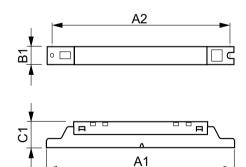
- Suitable for DC operation and emergency lighting installations; full compliance with requirements for emergency lighting according to EN 61347-2-3 -annex J
- Extended lamp life in frequent-switching applications, e.g. where occupancy sensors or motion detectors are used
- For luminaires of protection class I and protection class II used in office buildings, hospitals, supermarkets, department stores, industrial premises and schools

# Dimensional drawing



	A2	
5		
*		





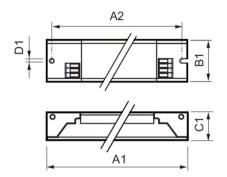
Product
HF-S 149 TL5 II 220-240V 50/60Hz
HF-S 235 TL5 II 220-240V 50/60Hz
HF-S 3/414 TL5 II 220-240V 50/60Hz
HF-S 3/424 TL5 II 220-240V 50/60Hz

Product	D1	C1	A1	A2	B1
HF-S 154 TL5 II 220-240V 50/60Hz	4.1 mm	28.0 mm	280 mm	265 mm	30.0 mm
HF-S 2 24-39 TL5 II 220-240V	4.1 mm	21.5 mm	280.0 mm	265.0 mm	30.0 mm
50/60Hz					
HF-S 249 TL5 II 220-240V 50/60Hz	4.1 mm	21.5 mm	280.0 mm	265.0 mm	30.0 mm
HF-S 254 TL5 II 220-240V 50/60Hz	4.1 mm	21.5 mm	360.0 mm	350.0 mm	30.0 mm

Product	D1	C1	A1	A2	B1
HF-S 114-35 TL5 HE II 220-240V	4.2 mm	22.0 mm	360.0 mm	350.0 mm	30.0 mm
HF-S 2 14-35 TL5 HE II 220-240V	4.2 mm	22.0 mm	360.0 mm	350.0 mm	30.0 mm

# **HF-Selectalume II for TL5 lamps**

# Dimensional drawing



Product	A1	B1	C1	A2	B2	D1
HF-S 149 TL5 II 220-240V 50/60Hz	280 mm	30 mm	21 mm	265 mm		4.2 mm
HF-S 235 TL5 II 220-240V 50/60Hz	280 mm	30 mm	21.5 mm	265 mm		4.2 mm
HF-S 3/414 TL5 II 220-240V 50/60Hz	280 mm	39 mm	21.5 mm	265 mm		4.2 mm
HF-S 3/424 TL5 II 220-240V 50/60Hz	280 mm	39 mm	21.5 mm	265 mm		4.2 mm

Operating and Electrical	
Input Frequency	50 to 60 Hz
Input Voltage	220 to 240 V
Line Frequency	50 to 60 Hz

# Operating and Electrical

		Number of Products on MCB (16A
Order Code	Full Product Name	Type B) (Nom)
88335000	HF-S 3/414 TL5 II 220-240V 50/60Hz	28
88334300	HF-S 235 TL5 II 220-240V 50/60Hz	-
90558800	HF-S 149 TL5 II 220-240V 50/60Hz	-
90560100	HF-S 249 TL5 II 220-240V 50/60Hz	12
90561800	HF-S 154 TL5 II 220-240V 50/60Hz	-

		Number of Products on MCB (16A
Order Code	Full Product Name	Type B) (Nom)
90562500	HF-S 254 TL5 II 220-240V 50/60Hz	-
93935400	HF-S 224/39 TL5 II 220-240V 50/60Hz	-
93937800	HF-S 3/424 TL5 II 220-240V 50/60Hz	15
75842600	HF-S 114-35 TL5 II 220-240V 50/60Hz	28
75844000	HF-S 214-35 TL5 II 220-240V 50/60Hz	28

# Mechanical and Housing

Order Code	Full Product Name	Housing
88335000	HF-S 3/414 TL5 II 220-240V 50/60Hz	L 280x39x21.5
88334300	HF-S 235 TL5 II 220-240V 50/60Hz	L 280x30x21.5
90558800	HF-S 149 TL5 II 220-240V 50/60Hz	L 280x30x21
90560100	HF-S 249 TL5 II 220-240V 50/60Hz	L 280x30x21
90561800	HF-S 154 TL5 II 220-240V 50/60Hz	L 280x30x21

Order Code	Full Product Name	Housing
90562500	HF-S 254 TL5 II 220-240V 50/60Hz	L 280x30x21
93935400	HF-S 224/39 TL5 II 220-240V 50/60Hz	L 280x30x21.5
93937800	HF-S 3/424 TL5 II 220-240V 50/60Hz	L 280x39x21.5
75842600	HF-S 114-35 TL5 II 220-240V 50/60Hz	L360x30x22
75844000	HF-S 214-35 TL5 II 220-240V 50/60Hz	L360x30x22

# **Approval and Application**

Order Code	Full Product Name	Energy Efficiency Index
88335000	HF-S 3/414 TL5 II 220-240V 50/60Hz	A2/A2 BAT
88334300	HF-S 235 TL5 II 220-240V 50/60Hz	A2
90558800	HF-S 149 TL5 II 220-240V 50/60Hz	A2 BAT
90560100	HF-S 249 TL5 II 220-240V 50/60Hz	A2 BAT
90561800	HF-S 154 TL5 II 220-240V 50/60Hz	A2 BAT

Order Code	Full Product Name	Energy Efficiency Index
90562500	HF-S 254 TL5 II 220-240V 50/60Hz	A2 BAT
93935400	HF-S 224/39 TL5 II 220-240V 50/60Hz	A2 BAT
93937800	HF-S 3/424 TL5 II 220-240V 50/60Hz	A2 BAT
75842600	HF-S 114-35 TL5 II 220-240V 50/60Hz	A2 BAT
75844000	HF-S 214-35 TL5 II 220-240V 50/60Hz	A2 BAT

# **HF-Selectalume II for TL5 lamps**



© 2023 Signify Holding All rights reserved. Signify does not give any representation or warranty as to the accuracy or completeness of the information included herein and shall not be liable for any action in reliance thereon. The information presented in this document is not intended as any commercial offer and does not form part of any quotation or contract, unless otherwise agreed by Signify. All trademarks are owned by Signify Holding or their respective owners.