



# The ideal solution for spot-lighting

# MASTER VALUE LEDspot LV

Philips MASTER VALUE MR16 is the series of Low Voltage (12 VAC) Halogen MR16 replacements. Not only does it employ Philips' patented solution to guarantee the broadest possible compatibility with standard 12 V Halogen electronic transformers, it also delivers beam intensity which is equivalent to the 50 W Philips Halogen MR16 lamps. The form-factor of Philips MASTER Value LED MR16 guarantees a 100% form on the back-side of the lamp (exact fit with Halogen lamps.)

## **Benefits**

- Up to 80% energy saving compared with halogen lamp
- Broad compatibility with transformers
- · Retrofittable with low-voltage MR16 halogen lamps with GU5.3 socket

#### **Features**

- · Dimmable range
- · Patented intelligent driver
- · Air movement mechanism (active fan cooling) with very low sound levels
- · Lifetime of 25,000 hours
- No UV and Cool Beam (no IR), making it suitable for illuminating heat-sensitive objects (food, organic materials, paintings, etc.)

#### **Application**

• Ideal for accent lighting in hotels, hospitals, shops and museums (e.g. floors, elevators, displays)

## Warnings and Safety

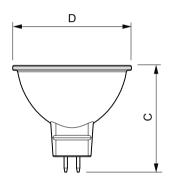
- Operating temperature range is between -20° C and 45° C ambient
- Only to apply in dry or damp locations and most of open fixtures with lamp-holders that offer sufficient space (10 mm free air space)
- $\boldsymbol{\cdot}$  Not intended for use with emergency light fixtures or exit lights

## Versions

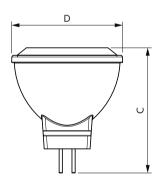




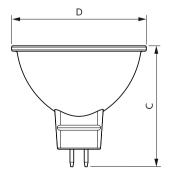
# Dimensional drawing







Product	D	С
MAS LEDspotLV 3.5-20W 827 MR11 24D	35.1 mm	39.5 mm



Product	D	С
MAS LEDspotLV DimTone 7.5-50W MR16 36D	50.5 mm	45.5 mm

General Information	
Switching Cycle	50,000
Light Technical	
LLMF at end of nominal lifetime (nom.)	70 %
Operating and Electrical	
Input frequency	- Hz
Line Frequency	- Hz
Starting time (nom.)	0.5 s

## **General Information**

Order Code	Full Product Name	Cap base	Nominal lifetime
30718600	MASTER LED spot VLE D 5.8-35W MR16 927	GU5.3	25,000 h
	36D		
30720900	MASTER LED spot VLE D 5.8-35W MR16 930	GU5.3	25,000 h
	36D		
30722300	MASTER LED spot VLE D 5.8-35W MR16 940	GU5.3	25,000 h
	36D		
30730800	MASTER LEDspotLV DimTone 5.8-35W MR16	GU5.3	25,000 h
	36D		
30732200	MASTER LED SPOT VLE D 7.5-50W MR16 927	GU5.3	25,000 h
	36D		

Order Code	Full Product Name	Cap base	Nominal lifetime
30734600	MASTER LED SPOT VLE D 7.5-50W MR16 930 $$	GU5.3	25,000 h
	36D		
30736000	MASTER LED SPOT VLE D 7.5-50W MR16 940	GU5.3	25,000 h
	36D		
35990100	MASTER LEDspotLV 3.5-20W 827 MR11 24D	GU4	40,000 h
30744500	MASTER LEDspotLV DimTone 7.5-50W MR16	GU5.3	25,000 h
	36D		

# Light Technical

				Colour			
			Correlated Colour	rendering index			Luminous intensity
Order Code	Full Product Name	Beam angle (nom.)	Temperature	(CRI)	Colour Code	Luminous Flux	(nom.)
30718600	MASTER LED spot VLE D 5.8-35W MR16 927 36D	36 degree(s)	2700 K	90	927	450 lm	1,300 cd
30720900	MASTER LED spot VLE D 5.8-35W MR16 930 36D	36 degree(s)	3000 K	90	930	460 lm	1,300 cd
30722300	MASTER LED spot VLE D 5.8-35W MR16 940 36D	36 degree(s)	4000 K	90	940	490 lm	1,200 cd
30730800	MASTER LEDspotLV DimTone 5.8-35W MR16 36D	36 degree(s)	2200 K	90	922-927	345 lm	800 cd
30732200	MASTER LED SPOT VLE D 7.5-50W MR16 927 36D	36 degree(s)	2700 K	90	927	621 lm	1,600 cd
30734600	MASTER LED SPOT VLE D 7.5-50W MR16 930 36D	36 degree(s)	3000 K	90	930	630 lm	1,600 cd
30736000	MASTER LED SPOT VLE D 7.5-50W MR16 940 36D	36 degree(s)	4000 K	90	940	660 lm	1,500 cd
35990100	MASTER LEDspotLV 3.5-20W 827 MR11 24D	24 degree(s)	2700 K	80	827	200 lm	1,000 cd
30744500	MASTER LEDspotLV DimTone 7.5-50W MR16 36D	36 degree(s)	2200 K	90	922-927	621 lm	1,100 cd

# Operating and Electrical

		Power	Wattage
Order Code	Full Product Name	Consumption	equivalent
30718600	MASTER LED spot VLE D 5.8-35W	5.8 W	35 W
	MR16 927 36D		
30720900	MASTER LED spot VLE D 5.8-35W	5.8 W	35 W
	MR16 930 36D		
30722300	MASTER LED spot VLE D 5.8-35W	5.8 W	35 W
	MR16 940 36D		
30730800	MASTER LEDspotLV DimTone	5.8 W	35 W
	5.8-35W MR16 36D		
30732200	MASTER LED SPOT VLE D	7.5 W	50 W
	7.5-50W MR16 927 36D		

		Power	Wattage
Order Code	Full Product Name	Consumption	equivalent
30734600	MASTER LED SPOT VLE D	7.5 W	50 W
	7.5-50W MR16 930 36D		
30736000	MASTER LED SPOT VLE D	7.5 W	50 W
	7.5-50W MR16 940 36D		
35990100	MASTER LEDspotLV 3.5-20W 827	3.5 W	20 W
	MR11 24D		
30744500	MASTER LEDspotLV DimTone	7.5 W	50 W
	7.5-50W MR16 36D		

## Temperature

		T-Case maximum
Order Code	Full Product Name	(nom.)
30718600	MASTER LED spot VLE D 5.8-35W MR16 927 36D	85 ℃
30720900	MASTER LED spot VLE D 5.8-35W MR16 930 36D	85 ℃
30722300	MASTER LED spot VLE D 5.8-35W MR16 940 36D	85 ℃
30730800	MASTER LEDspotLV DimTone 5.8-35W MR16 36D	88 °C
30732200	MASTER LED SPOT VLE D 7.5-50W MR16 927 36D	95 ℃

		T-Case maximum
Order Code	Full Product Name	(nom.)
30734600	MASTER LED SPOT VLE D 7.5-50W MR16 930 36D	95 ℃
30736000	MASTER LED SPOT VLE D 7.5-50W MR16 940 36D	95 ℃
35990100	MASTER LEDspotLV 3.5-20W 827 MR11 24D	85 °C
30744500	MASTER LEDspotLV DimTone 7.5-50W MR16 36D	95 ℃

## **Controls and Dimming**

Order Code	Full Product Name	Dimmable
30718600	MASTER LED spot VLE D 5.8-35W MR16 927	Only with specific dimmers
	36D	
30720900	MASTER LED spot VLE D 5.8-35W MR16 930	Only with specific dimmers
	36D	
30722300	MASTER LED spot VLE D 5.8-35W MR16 940	Only with specific dimmers
	36D	
30730800	MASTER LEDspotLV DimTone 5.8-35W MR16	Only with specific dimmers
	36D	
30732200	MASTER LED SPOT VLE D 7.5-50W MR16 927	Only with specific dimmers
	36D	

Order Code	Full Product Name	Dimmable
30734600	MASTER LED SPOT VLE D 7.5-50W MR16 930	Only with specific dimmers
	36D	
30736000	MASTER LED SPOT VLE D 7.5-50W MR16 940	Only with specific dimmers
	36D	
35990100	MASTER LEDspotLV 3.5-20W 827 MR11 24D	No
30744500	MASTER LEDspotLV DimTone 7.5-50W MR16	Only with specific dimmers
	36D	

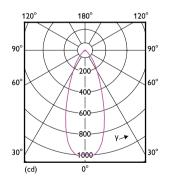
## Mechanical and Housing

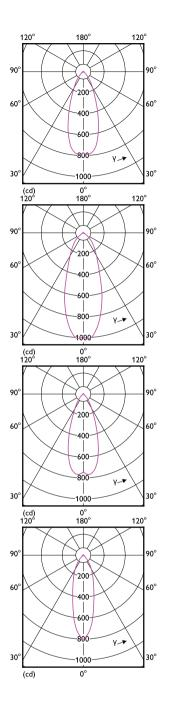
Order Code	Full Product Name	Bulb shape
30718600	MASTER LED spot VLE D 5.8-35W MR16 927 36D	MR16
30720900	MASTER LED spot VLE D 5.8-35W MR16 930 36D	MR16
30722300	MASTER LED spot VLE D 5.8-35W MR16 940 36D	MR16
30730800	MASTER LEDspotLV DimTone 5.8-35W MR16 36D	MR16
30732200	MASTER LED SPOT VLE D 7.5-50W MR16 927 36D	MR16

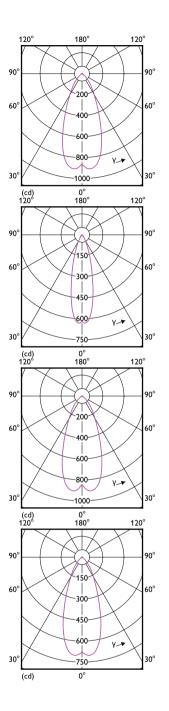
Order Code	Full Product Name	Bulb shape
30734600	MASTER LED SPOT VLE D 7.5-50W MR16 930 36D	MR16
30736000	MASTER LED SPOT VLE D 7.5-50W MR16 940 36D	MR16
35990100	MASTER LEDspotLV 3.5-20W 827 MR11 24D	MR11
30744500	MASTER LEDspotLV DimTone 7.5-50W MR16 36D	MR16

## **Approval and Application**

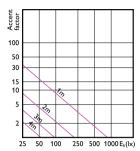
Order Code	Full Product Name	Energy consumption kWh/1,000 hours
30718600	MASTER LED spot VLE D 5.8-35W MR16 927 36D	6 kWh
30720900	MASTER LED spot VLE D 5.8-35W MR16 930 36D	6 kWh
30722300	MASTER LED spot VLE D 5.8-35W MR16 940 36D	6 kWh
30730800	MASTER LEDspotLV DimTone 5.8-35W MR16 36D	6 kWh
30732200	MASTER LED SPOT VLE D 7.5-50W MR16 927 36D	8 kWh
30734600	MASTER LED SPOT VLE D 7.5-50W MR16 930 36D	8 kWh
30736000	MASTER LED SPOT VLE D 7.5-50W MR16 940 36D	8 kWh
35990100	MASTER LEDspotLV 3.5-20W 827 MR11 24D	4 kWh
30744500	MASTER LEDspotLV DimTone 7.5-50W MR16 36D	8 kWh



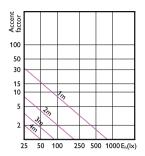




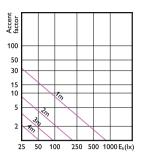
## **Accent Diagrams**



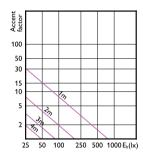
Accent Diagram - MAS LED SPOT VLE D 7.5-50W MR16 930 36D



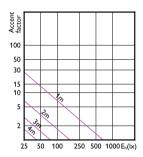
Accent Diagram - MAS LEDspotLV DimTone 5.8-35W MR16 36D




Accent Diagram - MAS LED SPOT VLE D 7.5-50W MR16 940 36D



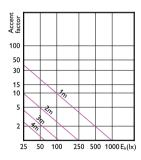
Accent Diagram - MAS LED spot VLE D 5.8-35W MR16 940 36D



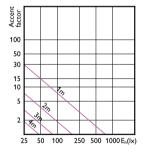
Accent Diagram - MAS LED spot VLE D 5.8-35W MR16 927 36D



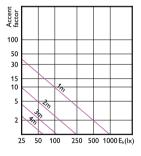
Accent Diagram - MAS LEDspotLV 3.5-20W 827 MR11 24D



Accent Diagram - MAS LEDspotLV DimTone 7.5-50W MR16 36D

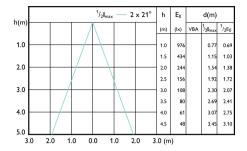


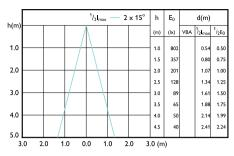
Accent Diagram - MAS LED spot VLE D 5.8-35W MR16 930 36D

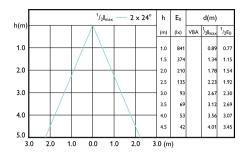


Accent Diagram - MAS LED SPOT VLE D 7.5-50W MR16 927 36D

### **Beam Diagrams**



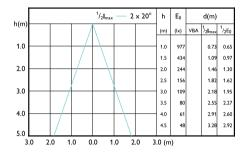


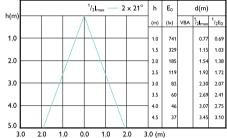


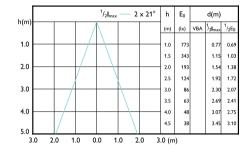
Beam diagram - MAS LED SPOT VLE D 7.5-50W MR16 927 36D

Beam diagram - MAS LEDspotLV DimTone 5.8-35W MR16 36D

Beam diagram - MAS LED SPOT VLE D 7.5-50W MR16 940 36D



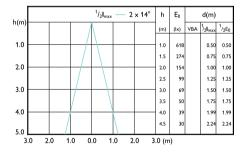


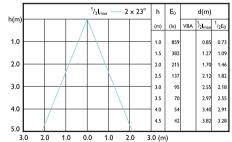


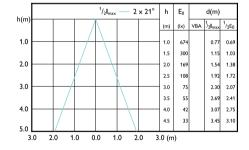
Beam diagram - MAS LEDspotLV DimTone 7.5-50W MR16 36D

Beam diagram - MAS LED spot VLE D 5.8-35W MR16 930 36D

Beam diagram - MAS LED spot VLE D 5.8-35W MR16 940 36D







Beam diagram - MAS LEDspotLV 3.5-20W 827 MR11 24D

Beam diagram - MAS LED SPOT VLE D 7.5-50W MR16 930 36D

Beam diagram - MAS LED spot VLE D 5.8-35W MR16 927 36D



© 2023 Signify Holding All rights reserved. Signify does not give any representation or warranty as to the accuracy or completeness of the information included herein and shall not be liable for any action in reliance thereon. The information presented in this document is not intended as any commercial offer and does not form part of any quotation or contract, unless otherwise agreed by Signify. All trademarks are owned by Signify Holding or their respective owners.