



# Caravelle - Sailing through the air

# **Caravelle Brackets**

The Caravelle bracket's structure reminds of boat masts and reinforces the charm of seafronts in a very contemporary way, whichever Philips luminaire you choose to pair it with.

### Benefits

- $\cdot$  Compatible with our Accante range of conical poles
- Smaller version available: "Caravelle Low"

### Features

- Available in single arm, double arm, pole-mounting and wall-mounting versions
- Length range: 1200 or 1400mm
- Luminaire fixing: side-entry
- $\cdot$  Optional luminous cap at the top

### Application

- Seafronts
- Commercial districts
- $\cdot$  Roads and streets

## **Caravelle Brackets**

Versions





Caravelle LDA bracket-JRP323

S1400




Caravelle DA bracket-JRP322 S1400



Caravelle SA bracket-JRP322 S1400



Caravelle Low Pole bracket-JRP323 S1200







S1400

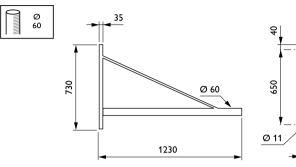
Caravelle Wall bracket-JRP322 S1200

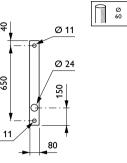


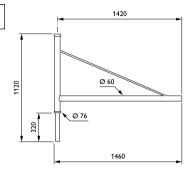
Caravelle LDA bracket-JRP323 S1200

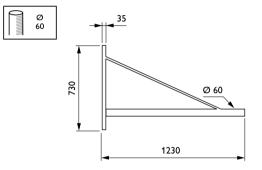
# **Caravelle Brackets**

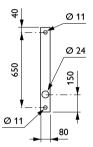
### Dimensional drawing

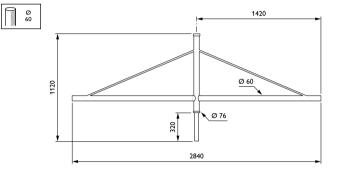


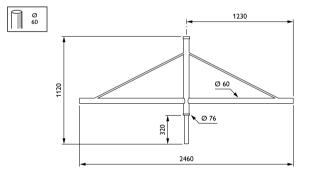


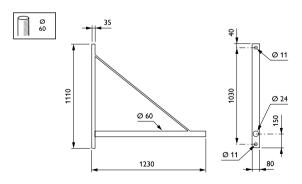


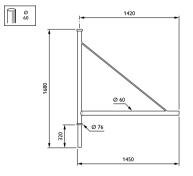


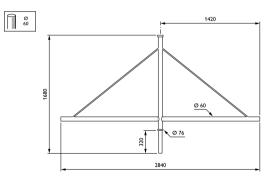












**Caravelle Brackets** 



© 2023 Signify Holding All rights reserved. Signify does not give any representation or warranty as to the accuracy or completeness of the information included herein and shall not be liable for any action in reliance thereon. The information presented in this document is not intended as any commercial offer and does not form part of any quotation or contract, unless otherwise agreed by Signify. All trademarks are owned by Signify Holding or their respective owners.

www.lighting.philips.com 2023, June 9 - data subject to change