### LIGHTOLIER

## **Track Lighting**

### Spot LED

Complete unit Fixture + optional accessories



### by (s) ignify

LLAB3 39W/3000lm

example: LLAB340RNFALVA

A high brightness LED track solution in a multi-optic LED design. Ideal for customers concern with energy, beam quality and visual performance. Multiple accessories available to customize the light output and visual appearance of the fixture.

Project:	
Location:	
Cat.No:	
Туре:	
Lamps:	Qty:
Notes:	

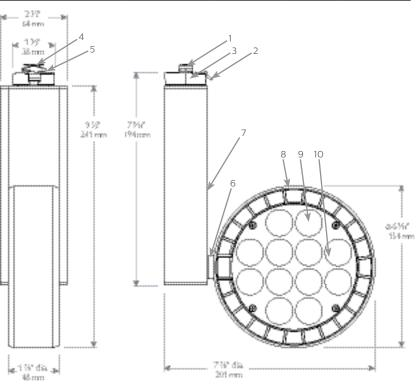
### **Fixture**

Series	сст	Reflector	Adapter	Finish	Version
LLAB3					VA
LLAB3 Spot LED 39W/3000lm	<b>30</b> 3000 K	RS 8° Spot RNF 23° N.Flood RF 40° Flood	<ul><li>Lightolier</li><li>H Halo</li><li>J Juno</li></ul>	WH White AL Alum. BK Black	VA Version A

Accesso	ries¹	exar	nple: 23SNT6AL
Series		Finis	sh
LLAB1AH	Accessory holder <sup>2</sup>	WH BK	Matte white Matte black
23SNT6	Compatible Snoot	WH BK AL	Matte white Matte black Aluminum
AL4HC	Compatible Hex cel	l louv	er (matte black)

1. Accessories are not Energy Star qualified.

2. Accessory holder accept two accessories.



### **Features**

- 1. Track attachment fitting: Molded polycarbonate. Integral color in gray, black or white. Rotates into track and locks into place with the use of push tab.
- 2. Push tab: Molded polycarbonate. Locks and detaches unit.
- 3. Track adapter housing: Die cast aluminum. Steel eyelet friction connection. Rotates 350°.
- Movable contact: Solid Brass. Extends for connection to 2cd circuit in Advent track.
- 5. Ground contact: Solid Brass.

- 6. Vertical pivot mount: Stainless steel eyelet friction connection. Rotates +/- 90° from vertical aim to floor.
- 7. Driver housing: Extruded aluminum with die cast aluminum end caps
- 8. Integrated heat sink: Die cast aluminum effectively cools LEDs providing a minimum 54,000 hour lifetime at 70% lumen maintenance.
- 9. Light source: 12 high brightness white led. 80-85 CRI, LEDs selected for tight color consistency between luminaires single 3 step MacAdam ellipse max.
- 10. Optic assembly: Efficient TIR (total internal reflection) optically clear thermoplastic lenses held securely by frosted translucent thermoplastic holder. Positive securement into luminaire with screws and accurately positioned on LEDs with locating pins. Prevents dust and contaminants from entering LED compartment.

# **LLAB3-VA** Spot LED

### 39W/3000lm

### **Electrical**

Electronic power supply Input voltage: 120V, 50/60Hz Input power: 39W (nominal) High power factor: >0.9 CRI: 80 (typical)

Lumen maintenance:

>70% of initial lumens @ 54,000 hours.

Photometric performance: Tested in accordance to LM79.

12 LED array: 3000 K (Luxeon T)

Reflector	Beam sprd	Lms	Efficacy	СВСР
RS	8°	3060	78	82,040
RNF	23°	2787	71	11,756
RF	40°	2807	72	5,519

### **Mounting**

Basic track, Advent track, and Monopoints.

### **Dimming**

6615-POW

Trailing edge (ELV) dimming (refer to LED-DIM spec sheet for more details.) SR400RPC120 Philips Controls (7%) SELV-300P Lutron Skylark (14%)

Leviton (17%)

### **Finish**

Powder coated finish.

### Labels

cULus listed. 5 year warranty. Energy Star qualified (standard product).





### **Accessories**



- 2. Diffusion filter (n/a)
- 3. Hex cell louver
- 4. Snoot
- 5. Accessory holder



### **Hex cell louvers**

**AL4HC** = 4 3/4" dia.



AL4HC only available in matte black

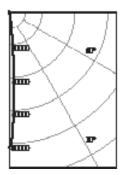
## **LLAB3-VA** Spot LED

### 39W/3000lm

### **Aiming angles**

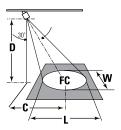
 $\boldsymbol{L}$  and  $\boldsymbol{W}$  are the outer points where the candle power drops to 50% of the maximum. FC are the initial footcandles at the center of the beam. Data shown is for 3000K, for 2700K multiply FC by 0.91.

- Beam length D W
- Distance Beam Width Aiming Angle
- FC Footcandles Distance to center beam



#### Fixture: LLAB330RSALVA

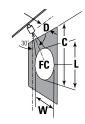
CCT <sup>1</sup> :  Dutput lumens: nput watts <sup>2</sup> : Efficacy: CRI: CBCP: Beam Angle:	3000K 3060 lms 39.3 W 77.9 lm/w 80 min 82,040 cd 8°
Report no³:	803GFR



### Spot

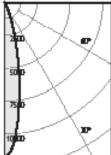
### 30° Horizontal Aiming

Dist	ance		Beam	
D	С	F.C.	L	W
6	3.5	1480	1.1	1.0
8	4.6	833	1.5	1.3
10	5.8	533	1.9	1.6
12	6.9	370	2.2	1.9



#### 30° Horizontal Aiming

Dist	ance		Beam	
D	С	F.C.	L	W
2	3.5	2564	1.1	0.6
3	5.2	1139	1.7	0.8
4	6.9	641	2.3	1.1
5	8.7	410	2.8	1.4



### Fixture: LLAB330RNFALVA

CCT¹: Output lumens: Input watts²:	3000K 2787 lms 39.2 W
Efficacy:	71.1 lm/w
CRI:	80 min
CBCP.:	11,756 cd
Beam Angle:	23°
Report no <sup>3</sup> :	802GFR

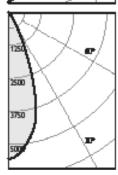
#### **Narrow Flood**

### 30° Horizontal Aiming

Dist	ance		Beam	
D	С	F.C.	L	W
6	3.5	212	3.3	2.8
8	4.6	119	4.4	3.8
10	5.8	76	5.5	4.7
12	6.9	53	6.6	5.6

#### 30° Horizontal Aiming

Dist	ance		Beam	
D	С	F.C.	L	W
2	3.5	367	3.7	1.6
3	5.2	163	5.6	2.4
4	6.9	92	7.4	3.3
5	8.7	59	9.3	4.1



### Fixture: LLAB330RFALVA

CCT1:	3000K
Output lumens:	2807 lms
Input watts <sup>2</sup> :	39.2 W
Efficacy:	71.6 lm/w
CRI:	80 min
CBCP.:	5,519 cd
Beam Angle:	40°
Report no <sup>3</sup> :	801GFR

### Flood

### 30° Horizontal Aiming

Dista	nce		Beam	
D	С	F.C.	L	W
6	3.5	100	6.1	5.0
8	4.6	56	8.1	6.7
10	5.8	36	10.2	8.4
12	6.9	25	12.2	10.1

### 30° Horizontal Aiming

Distance			Beam	
D	С	F.C.	L	W
2	3.5	172	9.7	2.9
3	5.2	77	14.5	4.4
4	6.9	43	19.3	5.8
5	8.7	28	24.2	7.3



© 2021 Signify Holding. All rights reserved. The information provided herein is subject to change, without notice. Signify does not give any representation or warranty as to the accuracy or completeness of the information included herein and shall not be liable for any action in reliance thereon. The information presented in this document is not intended as any commercial offer and does not form part of any quotation or contract, unless otherwise agreed by Signify.

Signify North America Corporation 400 Crossing Blvd, Suite 600 Bridgewater, NJ 08807 Telephone: 855-486-2216

Signify Canada Ltd. 281 Hillmount Road, Markham, ON, Canada L6C 2S3 Telephone: 800-668-9008