



# **A-Shape LED**

# 12.2A21/PER/927/P/E26/DIM 6/1FB T20

Philips A-shape LED lamps are the LED alternative to standard incandescents. It provides beautiful light and dependable performance you expect from LED at an affordable price.

#### **Product data**

E26 [Single Contact Medium Screw]
15,000 hour(s)
50,000
LED
Yes
927
250 degree(s)
1,100 lm
Warm White (WW)
2700 K
90.00 lm/W
<4
90
70 %
60 Hz
60 Hz
12.2 W
115 mA
75 W

Starting Time (Nom)	0.5 s
Warm-up time to 60% light	0.5 s
Power Factor (Fraction)	0.7
Voltage (Nom)	120 V
Temperature	
T-Case Maximum (Nom)	194 °F
Controls and Dimming	
Dimmable	Yes
Mechanical and Housing	
Bulb Finish	Frosted
Bulb Material	Plastic
Bulb Shape	A21 [A 21mm]
Approval and Application	
Energy Consumption kWh/1000 h	- kWh
Product Data	
Order product name	12.2A21/PER/927/P/E26/DIM 6/1FB T20
Full product name	12.2A21/PER/927/P/E26/DIM 6/1FB T20
Order code	550475
Material Nr. (12NC)	929002036404


Datasheet, 2023, November 12 data subject to change

# **A-Shape LED**

Numerator - Quantity Per Pack	1
EAN/UPC - Product/Case	046677550479
Numerator - Packs per outer box	6


EAN/UPC - Case	50046677550474
----------------	----------------

## Dimensional drawing



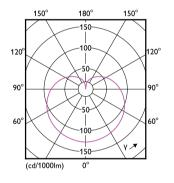
Product	D	С
12.2A21/PER/927/P/E26/DIM 6/1FB T20	3-1/8 inch	5-9/16 inch

#### Photometric data






General uniform lighting - 12.2A21/PER/927/P/E26/DIM 6/1FB T20



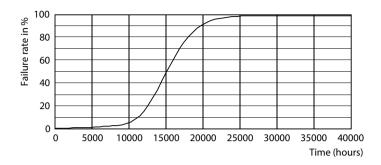
Light Distribution Diagram - 12.2A21/PER/927/P/E26/DIM 6/1FB T20

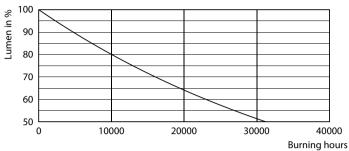


Spectral Power Distribution Colour - 12.2A21/PER/927/P/E26/DIM 6/1FB T20

## **A-Shape LED**

### Lifetime





Life Expectancy Diagram - 12.2A21/PER/927/P/E26/DIM 6/1FB T20

Lumen Maintenance Diagram - 12.2A21/PER/927/P/E26/DIM 6/1FB T20

