PHILIPS Lighting



LED PAR30 S/L

8.5PAR30L/LED/927/F25/DIM/GULW/T20 6/1FB

Philips LED spots with a single optic beam, provide a clean beam that's free from shadows with beam angles from 15 and 40 degrees to suit every general lighting application.

Product data

General Information		
Cap-Base	E26 [Single Contact Medium Screw]	
Nominal lifetime	25,000 hour(s)	
Switching Cycle	25,000	
Lighting Technology	LED	
Light Technical		
Color Code	927 [CCT of 2700K]	
Beam Angle (Nom)	25 degree(s)	
Luminous Flux	800 lm	
Luminous Intensity (Nom)	3,300 cd	
Luminous Efficacy (rated) (Nom)	94.00 lm/W	
Color Designation	Warm White (WW)	
Correlated Color Temperature (Nom)	2700 K	
Color Consistency	<4	
Color rendering index (CRI)	90	
LLMF At End Of Nominal Lifetime (Nom) 70 %		

Operating and Electrical Line Frequency 50 to 60 Hz Input Frequency 50 to 60 Hz Power Consumption 8.5 W Lamp Current (Nom) 80 mA Wattage Equivalent 75 W

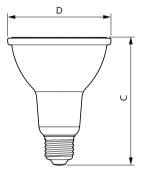
Starting Time (Nom)	0.5 s			
Warm-up time to 60% light	0.5 s			
Power Factor (Fraction)	0.9			
Voltage (Nom)	120 V			
Temperature				
T-Case Maximum (Nom)	70 °C			
Controls and Dimming				
Dimmable	Only with specific dimmers			
Mechanical and Housing				
Bulb Finish	Clear			
Bulb Material	Glass			
Bulb Shape	PAR30L			
Approval and Application				
Suitable For Accent Lighting	Yes			
EU RoHS compliant	Yes			
Product Data				
Order product name	8.5PAR30L/LED/927/F25/DIM/GULW/T20			
	6/1FB			

LED PAR30 S/L

Full product name	8.5PAR30L/LED/927/F25/DIM/GULW/T20	
	6/1FB	
Order code	929003026904	
Material Nr. (12NC)	929003026904	
Numerator - Quantity Per Pack	1	
Net Weight (Piece)	0.285 kg	

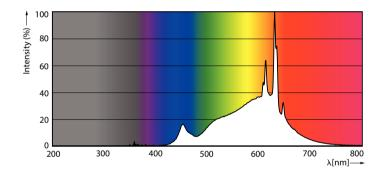
EAN/UPC - Product/Case	046677567941
Numerator - Packs per outer box	6
EAN/UPC - Case	50046677567946

Dimensional drawing




Product	D	с
8.5PAR30L/LED/927/F25/DIM/GULW/T20 6/1FB	94 mm	116 mm

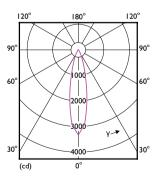
Photometric data



Spectral Power Distribution Colour - 8.5PAR30L/LED/927/F25/DIM/ GULW/T20 6/1FB



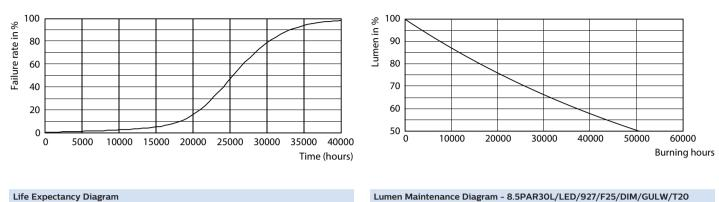
Accent Lighting Spots - 8.5PAR30L/LED/927/F25/DIM/GULW/T20 6/1FB



Light Distribution Diagram - 8.5PAR30L/LED/927/F25/DIM/GULW/T20 6/1FB

LED PAR30 S/L

Lifetime



Lumen Maintenance Diagram - 8.5PAR30L/LED/927/F25/DIM/GULW/T20 6/1FB



© 2024 Signify Holding All rights reserved. Signify does not give any representation or warranty as to the accuracy or completeness of the information included herein and shall not be liable for any action in reliance thereon. The information presented in this document is not intended as any commercial offer and does not form part of any quotation or contract, unless otherwise agreed by Signify. Philips and the Philips Shield Emblem are registered trademarks of Koninklijke Philips N.V.