



# **LED PAR38**

# 10PAR38/LED/940/F40/DIM/GULW/T20 6/1FB

Philips LED spots with a single optic beam, provide a clean beam that's free from shadows with beam angles from 15 and 40 degrees to suit every general lighting application.

#### **Product data**

E26 [Single Contact Medium Screw]
25,000 hour(s)
50,000
LED
940 [CCT of 4000K]
40 degree(s)
900 lm
1,900 cd
Cool White (CW)
4000 K
90.00 lm/W
<4
90
n) 70 %
50 to 60 Hz
50 to 60 Hz
10 W
97 mA
90 W

Starting Time (Nom)	0.5 s
Warm-up time to 60% light	0.5 s
Power Factor (Fraction)	0.9
Voltage (Nom)	120 V
Temperature	
T-Case Maximum (Nom)	70 °C
Controls and Dimming	
Dimmable	Only with specific dimmers
Mechanical and Housing	
Bulb Finish	Clear
Bulb Material	Glass
Bulb Shape	PAR38
Net Weight (Piece)	0.385 kg
Approval and Application	
Suitable For Accent Lighting	Yes
EU RoHS compliant	Yes
Product Data	
Order product name	10PAR38/LED/940/F40/DIM/GULW/T20
	6/1FB

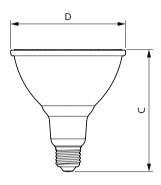
Datasheet, 2024, December 20 data subject to change

# **LED PAR38**

Full product name	10PAR38/LED/940/F40/DIM/GULW/T20	
	6/1FB	
Order code	929003029304	
Material Nr. (12NC)	929003029304	
Numerator - Quantity Per Pack	1	


EAN/UPC - Product/Case	046677567910
Numerator - Packs per outer box	6
EAN/UPC - Case	50046677567915

# Dimensional drawing



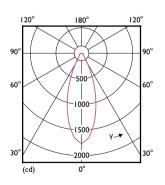
Product	D	С
10PAR38/LED/940/F40/DIM/GULW/T20 6/1FB	122 mm	129 mm

#### Photometric data

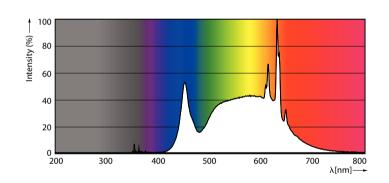




### Accent Lighting Spots - 10PAR38/LED/940/F40/DIM/GULW/T20 6/1FB



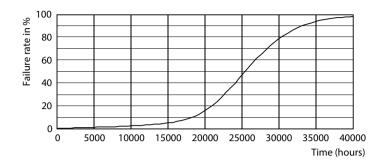
Light Distribution Diagram - 10PAR38/LED/940/F40/DIM/GULW/T20 6/1FB

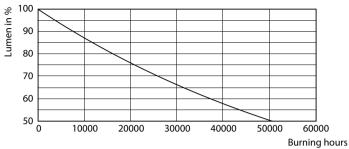


Spectral Power Distribution Colour - 10PAR38/LED/940/F40/DIM/GULW/T20 6/1FB

# **LED PAR38**

#### Lifetime





Life Expectancy Diagram

Lumen Maintenance Diagram - 10PAR38/LED/940/F40/DIM/GULW/T20 6/1FB

