



LED MR16

6.3MR16/LED/F25/935/DIM/12V T20 10/1FB

Philips LED MR-16 lamps with single optic technology provide the look and color quality of traditional halogens while using a fraction of the energy. A perfect fit for spot lighting, they are compatible with most existing fixtures with MR16 GU5.3 holders and are designed as a retrofit replacement for halogen or incandescent spots.

Product data

General Information	
Cap-Base	GU5.3
Nominal lifetime	25,000 hour(s)
Switching Cycle	50,000
Lighting Technology	LED
EU RoHS compliant	Yes
Light Technical	
Color Code	935 [CCT of 3500K]
Beam Angle (Nom)	25 degree(s)
Luminous Flux	470 lm
Luminous Intensity (Nom)	1,960 cd
Color Designation	White (WH)
Correlated Color Temperature (Nom)	3500 K
Luminous Efficacy (rated) (Nom)	74.00 lm/W
Color Consistency	<3
Color rendering index (CRI)	91
LLMF At End Of Nominal Lifetime (Nom)	70 %
Operating and Electrical	
Line Frequency	- Hz
Input Frequency	- Hz

Power Consumption	6.3 W	
Lamp Current (Nom)	600 mA	
Wattage Equivalent	42 W	
Starting Time (Nom)	0.5 s	
Warm-up time to 60% light	0.5 s	
Power Factor (Fraction)	0.9	
Voltage (Nom)	ac electronic 12 V	
Temperature		
T-Case Maximum (Nom)	89 ℃	
Controls and Dimming		
Dimmable	Only with specific dimmers	
Mechanical and Housing		
Bulb Shape	MR16	
Approval and Application		
Suitable For Accent Lighting	Yes	
Energy Certifications	Energy Star	

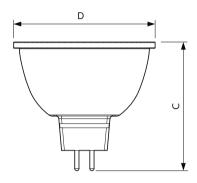
Datasheet, 2024, February 5 data subject to change

LED MR16

Product Data		
Order product name	6.3MR16/LED/F25/935/DIM/12V T20 10/1FB	
Full product name	6.3MR16/LED/F25/935/DIM/12V T20 10/1FB	
Order code	929003155304	
Material Nr. (12NC)	929003155304	
Numerator - Quantity Per Pack	1	


EAN/UPC - Product/Case	046677577612
Numerator - Packs per outer box	10
EAN/UPC - Case	50046677577617

Dimensional drawing



Product	D	С
6.3MR16/LED/F25/935/DIM/12V T20 10/1FB	50.5 mm	46 mm

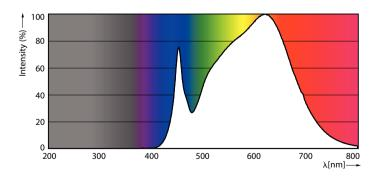
Photometric data





90° 500 60° 60° 1500 40° 30° (cd) 0°

Accent Lighting Spots - 6.3MR16/LED/F25/935/DIM/12V T20 10/1FB Light Distr

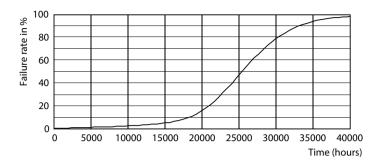


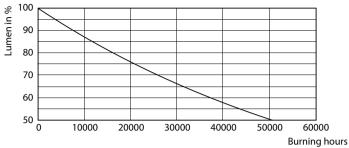
Spectral Power Distribution Colour - 6.3MR16/LED/F25/935/DIM/12V T20 10/1FB

Light Distribution Diagram - 6.3MR16/LED/F25/935/DIM/12V T20 10/1FB

LED MR16

Lifetime





Life Expectancy Diagram - 6.3MR16/LED/F25/935/DIM/12V T20 10/1FB

Lumen Maintenance Diagram - 6.3MR16/LED/F25/935/DIM/12V T20 10/1FB

