

Wireless switch

UID8465/10



## **Specification Sheet**

# UID8465/10 Zigbee Green Power Switch and Scene Selector

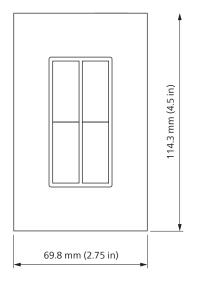
- Wireless operation, no power connections needed.
- Self-powered using kinetic energy of a button press action, no batteries required.
- Configurable as 2-button ON/OFF dimmer switch or 4-button ON/OFF dimmer switch with scene options.
- Indoor wireless range typically 10 m (33 ft). Walls and obstacles might reduce the range.

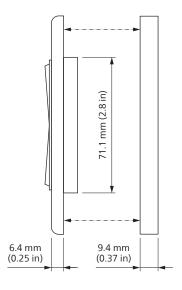
## UID8465/10

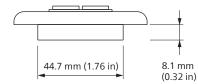
#### **Features and benefits**

- Wireless communication based on ZigBee Pro standard (IEE 802.15.4 WPAN). The switch does not require any electrical connections.
- Switch uses 32-bit identifier and data encryption to prevent interference with other devices.
- Single rocker and dual rockers are both included for configuration as 2-button or 4-button wireless switch.
- Buttons have dual functions: short press for ON/OFF, long press for dim up/down.
- Scene selector buttons can be programmed and configured during commissioning.
- Easy to install on top of a single gang wall box or surface mounted on a wall.
- Compatible with standard decorator faceplates.

#### **Dimensional drawing**







## **Specifications**

#### Communication

Wireless Communication	Zigbee PRO Green Power		
Protocol	IEEE 802.15.4 WPAN		
Carrier frequency	2.4 GHz		

#### Transmission distances (typical values)\*

Indoor (plasterboard)	10 m (33 ft); max. 3 walls		
Indoor reinforced concrete	7 m (23 ft); max 1 wall/ceiling		

#### **Physical**

Dimensions (H x W x D)	114.3 x 69.8 x 15.7 mm (4.5 x 2.75 x 0.62 in)
Weight	0.118 kg (0.26 lb)
Housing	Polycarbonate
Color	White (similar to RAL9000)

\* Distance is largely influenced by the wall/ceiling material and the angle that the transmitted signal is intersecting with. Note: fire-safety walls, elevator shafts and so on are considered as shielding.

### Electrical

Power	Self-generated by button press		
Agency Compliance	Class 2 low voltage		

#### Environment

Temperature (operating)	-10 to 45 °C (14 to 113 °F)		
Relative humidity	5 to 95% RH (non-condensing)		

#### **Compliances and approvals**

EMC emission	FCC Part 15 - Subpart B ANSI C63.4-2014
EMC immunity	FCC Part 15 - Subpart B



#### **Ordering data**

Туре	MOQ	Ordering number			
UID8465/10 ZGP Switch Dim 2B/4B	1	9124 0159 2204			

© 2022 Signify Holding. All rights reserved. Specifications are subject to change without notice. No representation or warranty as to the accuracy or completeness of the information included herein is given and any liability for any action in reliance thereon is disclaimed. Philips and the Philips Shield Emblem are registered trademarks of Koninklijke Philips N.V. All other trademarks are owned by Signify Holding or their respective owners.

