

Philips KeyLine

Create flexible lines of light with Keyline

KeyLine is a light line range with a minimalistic slim design. High lumen output versions are included, and the full range meets UGR19. The KeyLine family is not only suitable for line applications but can also be used as stand-alone suspended or surface mounted luminaires.

Flexibility in design is offered through variation in length, colours, and light outputs. Besides straight lines, L-corners are also standard parts of the range.

With its high efficacy of up to 140 lm/W, the ability to control and connect, plus value for money pricing, KeyLine ensures a superb total cost of ownership.



50,000 hours (L80) 5 year warranty

Excellent total cost of ownership (TCO)

Wide range

interact ready.

Features



Comfortable, low glare: UGR<19 for the full range. <u>Suitable</u> for office applications.



Rated Life of more than 50,000 hours (L80) with 5 years warranty.



High lumen output of up to 4000lm for 1.2m version. Excellent total cost of ownership.



System efficacy of up to 135lm/W for 4000lm options.



Available in different lengths, colours, light outputs as standard. Wide range of options available.




Engineered To Order (ETO) available. Possibilities for customisation.

Applications



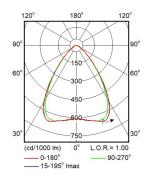




Technical specifications

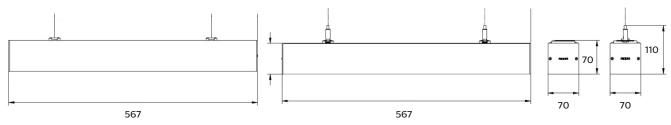
Model	KeyLine – SM350C																	
Туре	9S 14S		205		185		27S		40S		23S		34S		50S			
Length	600mm				1,200mm				1,500mm									
сст (к)	4000	3000	4000	3000	4000	3000	4000	3000	4000	3000	4000	3000	4000	3000	4000	3000	4000	3000
Lumen output (lm)	900	860	1400	1300	2000	1900	1800	1700	2700	2600	4000	3800	2300	2200	3400	3200	5000	4700
Power (W)	7.1 10.4 1			15.6 13.6			20 30		17.6		25		37.5					
System efficacy (lm/W)	126.8	121.1	134.6	125.0	128.2	121.8	132.4	125.0	135.0	130.0	133.3	126.7	130.7	125.0	136.0	128.0	133.3	125.3
CRI	>80																	
Optics	Structured polycarbonate cover with lenses (UGR<19)																	
SDCM	<3																	
IP Rating / IK Rating	IP20 / IK02																	
Operating temperature	+10 to +40°C																	
Lifetime	L80 50,000 Hrs																	
Input voltage	220-240V, 50/60Hz																	
Power factor	>0.9																	
Electrical class	Class I																	
Driver	Fixed Output (PSU), DALI Dimmable (PSD), Interact Wireless (WIA)																	
Mounting type	Suspended or Surface Mounted																	
Housing colour	Natural anodised aluminium, Black (RAL9004), White (RAL9003)																	
Material	Anodised or painted aluminium (body), polycarbonate (optics)																	
Certifications	CIE60598, CISPR15																	

Polar intensity diagram





Dimensions



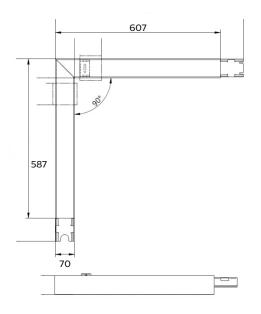


L1200





SM350X (L-corner)



Туре	L600	L1200	L1500	SM350X (L-corner)
Weight (Kg)	1.512	2.780	3.423	3.451

Order placement information

Order Code	Technical Description	Specification
910925868372	SM350C 27S/830 PSD PCS L1200 ALU	Keyline light line, Suspended or surface mounted, 2700lm, 3000K, DALI dimmable, PC structured optic, 1,200mm, Aluminium
910925868373	SM350C 27S/830 PSD PCS L1200 WH	Keyline light line, Suspended or surface mounted, 2700lm, 3000K, DALI dimmable, PC structured optic, 1,200mm, White
910925868368	SM350C 27S/830 PSU PCS L1200 ALU	Keyline light line, Suspended or surface mounted, 2700lm, 3000K, Fixed output, PC structured optic, 1,200mm, Aluminium
910925868369	SM350C 27S/830 PSU PCS L1200 WH	Keyline light line, Suspended or surface mounted, 2700lm, 3000K, Fixed output, PC structured optic, 1,200mm, White
910925868356	SM350C 27S/840 PSD PCS L1200 ALU	Keyline light line, Suspended or surface mounted, 2700lm, 4000K, DALI dimmable, PC structured optic, 1,200mm, Aluminium
910925868358	SM350C 27S/840 PSD PCS L1200 BK	Keyline light line, Suspended or surface mounted, 2700lm, 4000K, DALI dimmable, PC structured optic, 1,200mm, Black
910925868357	SM350C 27S/840 PSD PCS L1200 WH	Keyline light line, Suspended or surface mounted, 2700lm, 4000K, DALI dimmable, PC structured optic, 1,200mm, White
910925868303	SM350C 27S/840 PSU PCS L1200 ALU	Keyline light line, Suspended or surface mounted, 2700lm, 4000K, Fixed output, PC structured optic, 1,200mm, Aluminium
910925868352	SM350C 27S/840 PSU PCS L1200 BK	Keyline light line, Suspended or surface mounted, 2700lm, 4000K, Fixed output, PC structured optic, 1,200mm, Black
910925868351	SM350C 27S/840 PSU PCS L1200 WH	Keyline light line, Suspended or surface mounted, 2700lm, 4000K, Fixed output, PC structured optic, 1,200mm, White
910925868382	SM350C 34S/840 PSD PCS L1500 ALU	Keyline light line, Suspended or surface mounted, 3400lm, 4000K, DALI dimmable, PC structured optic, 1,500mm, Aluminium
910925868384	SM350C 34S/840 PSD PCS L1500 BK	Keyline light line, Suspended or surface mounted, 3400lm, 4000K, DALI dimmable, PC structured optic, 1,500mm, Black
910925868383	SM350C 34S/840 PSD PCS L1500 WH	Keyline light line, Suspended or surface mounted, 3400lm, 4000K, DALI dimmable, PC structured optic, 1,500mm, White
910925868376	SM350C 34S/840 PSU PCS L1500 ALU	Keyline light line, Suspended or surface mounted, 3400lm, 4000K, Fixed output, PC structured optic, 1,500mm, Aluminium
910925868378	SM350C 34S/840 PSU PCS L1500 BK	Keyline light line, Suspended or surface mounted, 3400lm, 4000K, Fixed output, PC structured optic, 1,500mm, Black
910925868377	SM350C 34S/840 PSU PCS L1500 WH	Keyline light line, Suspended or surface mounted, 3400lm, 4000K, Fixed output, PC structured optic, 1,500mm, White
910925868374	SM350C 40S/830 PSD PCS L1200 ALU	Keyline light line, Suspended or surface mounted, 4000lm, 3000K, DALI dimmable, PC structured optic, 1,200mm, Aluminium.
910925868375	SM350C 40S/830 PSD PCS L1200 WH	Keyline light line, Suspended or surface mounted, 4000lm, 3000K, DALI dimmable, PC structured optic, 1,200mm, White
910925868370	SM350C 40S/830 PSU PCS L1200 ALU	Keyline light line, Suspended or surface mounted, 4000lm, 3000K, Fixed output, PC structured optic, 1,200mm, Aluminium
910925868371	SM350C 40S/830 PSU PCS L1200 WH	Keyline light line, Suspended or surface mounted, 4000lm, 3000K, Fixed output, PC structured optic, 1,200mm, White
910925868359	SM350C 40S/840 PSD PCS L1200 ALU	Keyline light line, Suspended or surface mounted, 4000lm, 4000K, DALI dimmable, PC structured optic, 1,200mm, Aluminium
910925868361	SM350C 40S/840 PSD PCS L1200 BK	Keyline light line, Suspended or surface mounted, 4000lm, 4000K, DALI dimmable, PC structured optic, 1,200mm, Black
910925868360	SM350C 40S/840 PSD PCS L1200 WH	Keyline light line, Suspended or surface mounted, 4000lm, 4000K, DALI dimmable, PC structured optic, 1,200mm, White
910925868353	SM350C 40S/840 PSU PCS L1200 ALU	Keyline light line, Suspended or surface mounted, 4000lm, 4000K, Fixed output, PC structured optic, 1,200mm, Aluminium
910925868355	SM350C 40S/840 PSU PCS L1200 BK	Keyline light line, Suspended or surface mounted, 4000lm, 4000K, Fixed output, PC structured optic, 1,200mm, Black
910925868354	SM350C 40S/840 PSU PCS L1200 WH	Keyline light line, Suspended or surface mounted, 4000lm, 4000K, Fixed output, PC structured optic, 1,200mm, White
910925868385	SM350C 50S/840 PSD PCS L1500 ALU	Keyline light line, Suspended or surface mounted, 5000lm, 4000K, DALI dimmable, PC structured optic, 1,500mm, Aluminium

910925868387	SM350C 50S/840 PSD PCS L1500 BK	Keyline light line, Suspended or surface mounted, 5000lm, 4000K, DALI dimmable, PC structured optic, 1,500mm, Black
910925868386	SM350C 50S/840 PSD PCS L1500 WH	Keyline light line, Suspended or surface mounted, 5000lm, 4000K, DALI dimmable, PC structured optic, 1,500mm, White
910925868379	SM350C 50S/840 PSU PCS L1500 ALU	Keyline light line, Suspended or surface mounted, 5000lm, 4000K, Fixed output, PC structured optic, 1,500mm, Aluminium
910925868381	SM350C 50S/840 PSU PCS L1500 BK	Keyline light line, Suspended or surface mounted, 5000lm, 4000K, Fixed output, PC structured optic, 1,500mm, Black
910925868380	SM350C 50S/840 PSU PCS L1500 WH	Keyline light line, Suspended or surface mounted, 5000lm, 4000K, Fixed output, PC structured optic, 1,500mm, White
910925868388	SM350X 27S/840 PSD L60L60 PCS ALU	Keyline light line, Suspended or surface mounted, 2700lm, 4000K, DALI dimmable, PC structured optic, 600x600mm, Aluminium
910925868390	SM350X 27S/840 PSD L60L60 PCS BK	Keyline light line, Suspended or surface mounted, 2700lm, 4000K, DALI dimmable, PC structured optic, 600x600mm, Black
910925868389	SM350X 27S/840 PSD L60L60 PCS WH	Keyline light line, Suspended or surface mounted, 2700lm, 4000K, DALI dimmable, PC structured optic, 600x600mm, White
910925868362	SM350C 27S/840 WIA PCS L1200 ALU	Keyline light line, suspended or surface mounted, 2700lm, >CRI80, 4000K, Interact Ready, no sensor onboard, PC Structured optic, 1,200mm, aluminium
910925868364	SM350C 27S/840 WIA PCS L1200 BK	Keyline light line, suspended or surface mounted, 2700lm, >CRI80, 4000K, Interact Ready, no sensor onboard, PC Structured optic, 1,200mm, black
910925868363	SM350C 27S/840 WIA PCS L1200 WH	Keyline light line, suspended or surface mounted, 2700lm, >CRI80, 4000K, Interact Ready, no sensor onboard, PC Structured optic, 1,200mm, white
910770225798	SM350C 40S/830 WIA PCS L1200 BK	Keyline light line, suspended or surface mounted, 4000lm, >CRI80, 3000K, Interact Ready, no sensor onboard, PC Structured optic, 1,200mm, black
910925868365	SM350C 40S/840 WIA PCS L1200 ALU	Keyline light line, suspended or surface mounted, 4000lm, >CRI80, 4000K, Interact Ready, no sensor onboard, PC Structured optic, 1,200mm, aluminium
910925868367	SM350C 40S/840 WIA PCS L1200 BK	Keyline light line, suspended or surface mounted, 4000lm, >CRI80, 4000K, Interact Ready, no sensor onboard, PC Structured optic, 1,200mm, black
910925868366	SM350C 40S/840 WIA PCS L1200 WH	Keyline light line, suspended or surface mounted, 4000lm, >CRI80, 4000K, Interact Ready, no sensor onboard, PC Structured optic, 1,200mm, white

Accessories

Order Code	Technical Description	Specification
910925868341	SP350Z EP WH	Keyline light line. Endcap. Box containing a set of 2 end pieces incl. screws. White
910925868342	SP350Z EP BK	Keyline light line. Endcap. Box containing a set of 2 end pieces incl. screws. Black
910925868343	SP350Z EP SI	Keyline light line. Endcap. Box containing a set of 2 end pieces incl. screws. Silver
910925868344	SP350Z CP	Keyline light line. Coupling piece. Box containing a coupling piece (internal coupling element with fixation screws)
910925868345	SP350Z CMB	Keyline light line. Surface mnt bracket. Box containing 2 ceiling mounted brackets
910925868346	SP350Z SM2 WH	Keyline light line. Suspension set. Box containing: 2x suspension wire (easy height adjustment), 2x luminaire brackets, 1x 'ceiling pin'', 1x ceiling cap White (no power cable)
910925868347	SP350Z SM2 SI	Keyline light line. Suspension set. Box containing: 2x suspension wire (easy height adjustment), 2x luminaire brackets, 1x 'ceiling pin'', 1x ceiling cap Silver (no power cable)
910925868348	SP350Z SW2	Keyline light line. Suspension set. Box containing: 2x suspension wire (easy height adjustment), 2x luminaire brackets, 2x 'ceiling pin' (no ceiling cap, no power cable)
910925868349	SP350Z C1700P3 SI	Keyline light line. Power cable. Box containing power cable, 1700mm length, 3-Pole, Silver
910925868350	SP350Z C1700P5 SI	Keyline light line. Power cable. Box containing power cable, 1700mm length, 5-Pole, Silver



© 2021 Signify Holding. All rights reserved. The information provided herein is subject to change, without notice. Signify does not give any representation or warranty as to the accuracy or completeness of the information included herein and shall not be liable for any action in reliance thereon. The information presented in this document is not intended as any commercial offer and does not form part of any quotation or contract, unless otherwise agreed by Signify. Philips and the Philips Shield Emblem are registered trademarks of Koninklijke Philips NV. All other trademarks are owned by Signify Holding or their respective owners.