# **PHILIPS** Lighting



# Enhancing your petrol station with smart lighting

# Mini 300 LED gen3

Mini 300 LED gen3 luminaires, perfect product design and latest LED technology combination for highly efficient light outputs can turn your petrol station into a branded landmark and help visitors to approach safely in visual comfort. Mini 300 LED gen3, the state-of-the-art LED luminaires with light on demand intelligent motion sensing control system takes energy saving to new levels with dimming, but at the same time, ensuring sufficient lighting for orientation and safety. The light scenarios can be tailored to your preference at the first installation or during the lifespan of the products. The optional Master-Slave combination with a built-in presence and light sensor there's no need for an external sensor and one Master Mini 300 LED gen3 can control up to 6 basic luminaires. Not only will this have a positive impact on your investment, it can also lead to additional energy saving. Mini 300 LED gen3 luminaire is so light that it can be installed effortlessly by one person. Luminaire settings can even be changed from ground level using a smart phone or tablet as a remote control, eliminating the need to work at height. With the free Mini 300 LED App, even the status of the luminaire can be read while standing on the floor. The Mini 300 LED gen3 luminaires in recessed mounted, surface mounted and floodlight versions, which are suitable for undercanopy lighting, is a breakthrough, retrofit solution reduces installation costs.

#### Benefits

- Perfect quality of lighting with choice of dedicated optical beams comply all demands of different petrol station configurations
- Minimized energy consumption with customizable built-in controls and scheduler
- Easy commissioning and wireless control set-up possibilities with smartphones and tablets
- Extremely simple and light weight for easy and rapid mounting, also fully retrofit into existing installations

### Mini 300 LED gen3

#### Features

- Highly efficient long-life LED platform for maximum energy saving and reduced maintenance costs
- SMART control system with integral motion sensor module and scheduler for programable auto dimming of light at different levels
- BASIC+ control system only with factory pre-set motion sensor for auto dimming of light at limited level
- Dedicated App with easy user interface for smartphones and tablets

#### Application

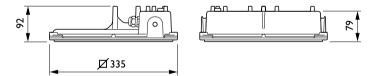
Petrol stations

#### Versions



Mini300 gen3-BBP333

#### **Dimensional drawing**



## Mini 300 LED gen3

General Information	
Driver included	Yes
Lamp family code	LED159
Light source replaceable	Yes
Number of gear units	1 unit
Service tag	Yes
Light Technical	
Luminaire light beam spread	113°
Light source color	757 cool white
Correlated Color Temperature (Nom)	5700 K
Color rendering index (CRI)	70
Upward light output ratio	0
Operating and Electrical	
Power Consumption	90 W
Surge Protection (Common/	Standard surge
Differential)	protection level
Controls and Dimming	
Dimmable	Yes
Maximum dim level	10%
Mechanical and Housing	
Optical cover type	Polycarbonate
	bowl/cover flat
Housing Color	White
Mech. impact protection code	IK08
Ingress protection code	IP66
Standard tilt angle side entry	-
Standard tilt angle posttop	-
Approval and Application	
CE mark	Yes
Flammability mark	For mounting on
	normally
	flammable
	surfaces


#### Light Technical

Eight Feelineat							
Order Code	Full Product Name	Luminous Flux	Optic type outdoor				
910925865307	BBP333 LED159/757 I PRM D9 SNS	14,240 lm	Petrol rotational symmetric medium				
910925865598	BCP333 LED159/757 I PRM D9 SNS	14,400 lm	Petrol rotational symmetric medium				
910925866311	BBP333 LED159/757 I PAM MDUW MWS PH	13,440 lm	Petrol asymmetric medium				


Order Code	Full Product Name	Product family code	Order Code	Full Product Name	Product family code
910925865307	BBP333 LED159/757 I PRM D9 SNS	BBP333	910925866311	BBP333 LED159/757 I PAM MDUW MWS PH	BBP333
910925865598	BCP333 LED159/757 I PRM D9 SNS	BCP333			

#### Mini 300 LED gen3

#### **Polar Wide Diagrams**



Polar Normal (separate) - BBP333I -910925865307 Polar Normal (separate) - BBP333I -910925865598



Polar Normal (separate) - BBP333I -910925866311



© 2024 Signify Holding All rights reserved. Signify does not give any representation or warranty as to the accuracy or completeness of the information included herein and shall not be liable for any action in reliance thereon. The information presented in this document is not intended as any commercial offer and does not form part of any quotation or contract, unless otherwise agreed by Signify. All trademarks are owned by Signify Holding or their respective owners.

www.lighting.philips.com 2024, August 29 - data subject to change