PHILIPS Lighting



Perfect sparkle, unrivalled efficiency

MASTERColour CDM-TC Elite

Compact, single-ended, very high-efficiency, long-life ceramic metal-halide discharge lamp producing crisp white sparkling light with high color rendering

Benefits

- High-intensity beam of crisp white sparkling light makes merchandise look irresistible
- Stable color and lumen output over life keeps your store attractive season after season
- Lowest Total Cost of Ownership as a result of high efficacy (same light, less energy or same energy, more light) and long life

Features

- \cdot Crisp white sparkling light
- $\boldsymbol{\cdot}$ Excellent color rendering, with extra red
- \cdot High efficacy with unparalleled lumen maintenance
- \cdot Stable color performance over lifetime
- \cdot UV-blocking glass

Application

- \cdot Accent and display lighting in retail
- \cdot General and decorative indoor lighting
- Outdoor area lighting

Warnings and Safety

- Use only in totally enclosed luminaire, even during testing (IEC61167, IEC 62035, IEC60598)
- \cdot The luminaire must be able to contain hot lamp parts if the lamp ruptures
- \cdot Use only with electronic control gear
- Control gear must include end-of-life protection (IEC61167, IEC 62035)
- A lamp breaking is extremely unlikely to have any impact on your health. If a lamp breaks, ventilate the room for 30 minutes and remove the parts, preferably with gloves. Put them in a sealed plastic bag and take it to your local waste facilities for recycling. Do not use a vacuum cleaner.

Versions

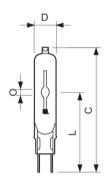


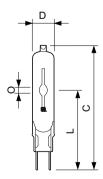


LPPR CDM-TC 0001

LPPR CDMTC-E 0003

Dimensional drawing





Product	D (max)	0	L (min)	L (max)	L	C (max)
MASTERC CDM-TC Elite	15 mm	4.8 mm	51 mm	53 mm	52 mm	85 mm
35W/930 G8.5 1CT/12						
MASTERC CDM-TC Elite	15 mm	4.8 mm	51 mm	53 mm	52 mm	85 mm
35W/930 G8.5 1CT/12						
MASTERC CDM-TC Elite	15 mm	6 mm	51 mm	53 mm	52 mm	85 mm
50W/930 G8.5 1CT/12						
MASTERC CDM-TC Elite	15 mm	7.15 mm	51 mm	53 mm	52 mm	85 mm
70W/930 G8.5 1CT/12						
MASTERC CDM-TC Elite	15 mm	7.75 mm	51 mm	53 mm	52 mm	85 mm
70W/942 G8.5 1CT						
MASTERC CDM-TC Elite	15 mm	7.75 mm	51 mm	53 mm	52 mm	85 mm
70W/942 G8.5 1CT						

Product	D (max)	D	0	L (min)	L (max)	L	C (max)
MASTERC CDM-TC Elite	15 mm	0.55 inch	4 mm	51 mm	53 mm	52 mm	85 mm
20W/830 G8.5 1CT/12							

MASTERColour CDM-TC Elite

General Information			
Cap-Base	G8.5		
Operating Position	UNIVERSAL		
Controls and Dimming			
Dimmable	No		
Mechanical and Housing			
Bulb Finish Clear			
Bulb Shape	T14		

Light Technical

		Chromaticity	Chromaticity		Correlated Color	Color		
		Coordinate X	Coordinate Y		Temperature	rendering	Luminous Efficacy	Luminous
Order Code	Full Product Name	(Nom)	(Nom)	Color Designation	(Nom)	index (CRI)	(rated) (Nom)	Flux
87158600	MASTERColour CDM-TC Elite	0.434	0.398	Warm White (WW)	3000 K	85	87 lm/W	1,750 lm
	20W/830 G8.5 1CT/12							
48467800	MASTERColour CDM-TC Elite	0.435	0.396	Warm White (WW)	3000 K	90	102 lm/W	-
	35W/930 G8.5 1CT/12							
91149700	MASTERColour CDM-TC Elite	0.434	0.398	Warm White (WW)	3000 K	90	102 lm/W	4,000 lm
	35W/930 G8.5 1CT/12							
48471500	MASTERColour CDM-TC Elite	0.435	0.396	Warm White (WW)	3000 K	90	107 lm/W	-
	70W/930 G8.5 1CT/12							
48473900	MASTERColour CDM-TC Elite	0.365	0.363	Cool White (CW)	4200 K	92	102 lm/W	-
	70W/942 G8.5 1CT							
16368800	MASTERColour CDM-TC Elite	0.371	0.366	Cool White (CW)	4200 K	92	102 lm/W	7,450 lm
	70W/942 G8.5 1CT							
93062700	MASTERColour CDM-TC Elite	0.434	0.398	Warm White (WW)	3000 K	91	108 lm/W	5,400 lm
	50W/930 G8.5 1CT/12							

Operating and Electrical

		Voltage	Power
Order Code	Full Product Name	(Nom)	Consumption
87158600	MASTERColour CDM-TC Elite	95 V	20.1 W
	20W/830 G8.5 1CT/12		
48467800	MASTERColour CDM-TC Elite	85 V	39.1 W
	35W/930 G8.5 1CT/12		
91149700	MASTERColour CDM-TC Elite	85 V	39.1 W
	35W/930 G8.5 1CT/12		
48471500	MASTERColour CDM-TC Elite	85 V	73.2 W
	70W/930 G8.5 1CT/12		

		Voltage	Power
Order Code	Full Product Name	(Nom)	Consumption
48473900	MASTERColour CDM-TC Elite	88 V	73.2 W
	70W/942 G8.5 1CT		
16368800	MASTERColour CDM-TC Elite	88 V	73.2 W
	70W/942 G8.5 1CT		
93062700	MASTERColour CDM-TC Elite	90 V	50.2 W
	50W/930 G8.5 1CT/12		

Mechanical and Housing

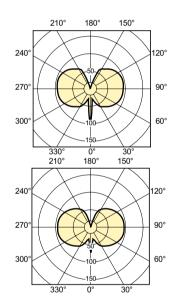
Order Code	Full Product Name	Bulb Material
87158600	MASTERColour CDM-TC Elite 20W/830 G8.5 1CT/12	UV-Block Quartz
48467800	MASTERColour CDM-TC Elite 35W/930 G8.5 1CT/12	-
91149700	MASTERColour CDM-TC Elite 35W/930 G8.5 1CT/12	-
48471500	MASTERColour CDM-TC Elite 70W/930 G8.5 1CT/12	-

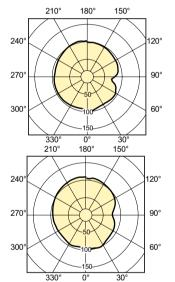
Order Code	Full Product Name	Bulb Material
48473900	MASTERColour CDM-TC Elite 70W/942 G8.5 1CT	-
16368800	MASTERColour CDM-TC Elite 70W/942 G8.5 1CT	-
93062700	MASTERColour CDM-TC Elite 50W/930 G8.5 1CT/12	-

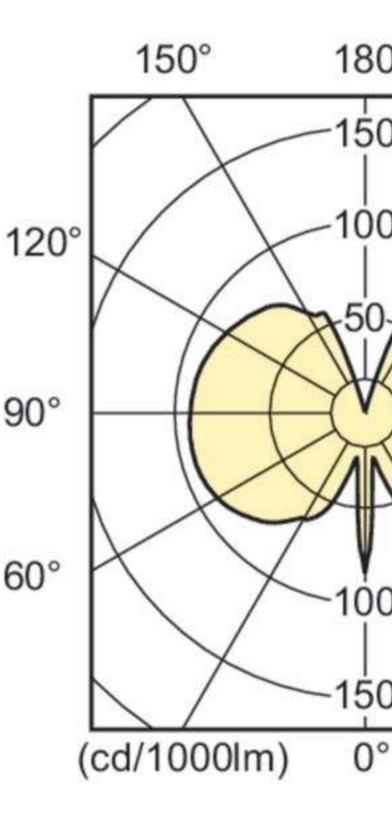
Approval and Application

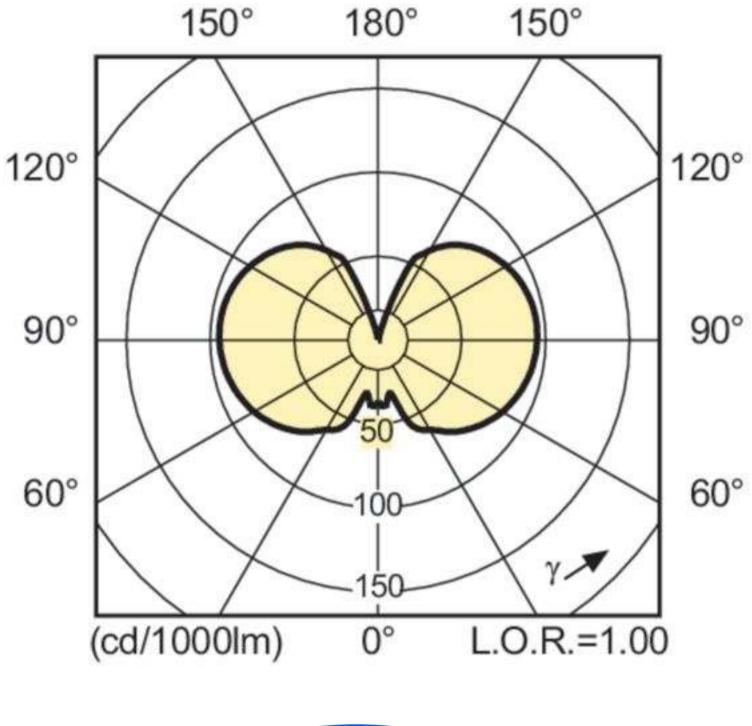
MASTERColour CDM-TC Elite

Order Code	Full Product Name	Energy Consumption kWh/1000 h	Mercury (Hg) Content (Max)	Mercury (Hg) Content (Nom)
87158600	MASTERColour CDM-TC Elite 20W/830 G8.5 1CT/12	21 kWh	3.5 mg	3.5 mg
48467800	MASTERColour CDM-TC Elite 35W/930 G8.5 1CT/12	43 kWh	-	4.7 mg
91149700	MASTERColour CDM-TC Elite 35W/930 G8.5 1CT/12	40 kWh	4.7 mg	4.7 mg
48471500	MASTERColour CDM-TC Elite 70W/930 G8.5 1CT/12	80 kWh	-	6.6 mg
48473900	MASTERColour CDM-TC Elite 70W/942 G8.5 1CT	80 kWh	-	6.6 mg
16368800	MASTERColour CDM-TC Elite 70W/942 G8.5 1CT	74 kWh	6.6 mg	6.6 mg
93062700	MASTERColour CDM-TC Elite 50W/930 G8.5 1CT/12	51 kWh	6.6 mg	6.6 mg











© 2024 Signify Holding All rights reserved. Signify does not give any representation or warranty as to the accuracy or completeness of the information included herein and shall not be liable for any action in reliance thereon. The information presented in this document is not intended as any commercial offer and does not form part of any quotation or contract, unless otherwise agreed by Signify. All trademarks are owned by Signify Holding or their respective owners.

www.lighting.philips.com 2024, August 30 - data subject to change