



# **Product Description**

# MASTERColour CDM-TC Elite

Single-ended, compact size, high-efficiency Ceramic Metal Halide discharge lamp

#### **Benefits**

- Outstanding rendering of displayed merchandise due to high colour rendering (Ra 90) in combination with high lumen output; best offer in the market for 'enhancing merchandize'
- · Excellent colour quality remains stable over lifetime
- · Light output over lifetime maintains display brightness
- · High efficacy and long lifetime for lowest operating costs and low heat generation
- · Relatively low heat generation enhances comfort for shoppers and staff
- UV Block for reduced fading risk of merchandise
- · Allows design of very compact luminaires with high beam intensities

#### **Features**

- $\cdot \text{ Crisp white light }$
- · Excellent colour rendering (Ra 90)
- · Reliable lifetime performance
- · Stable colour performance during lifetime
- · Increased light output compared with regular MASTERColour lamps
- · Improved maintenance compared with regular MASTERColour lamps
- · Burning position for
- CDM Elite-TC 35W: vertical +/- 60 degrees
- · CDM Elite-TC 70W: universal

#### **Application**

- · Accent and display lighting with a sparkling effect, excellent solution for Retail
- · General and decorative lighting

# **Warnings and Safety**

- Use only in totally enclosed luminaire, even during testing (IEC61167, IEC 62035, IEC60598)
- The luminaire must be able to contain hot lamp parts if the lamp ruptures
- · Use only with electronic control gear
- · Control gear must include end-of-life protection (IEC61167, IEC 62035)
- A lamp breaking is extremely unlikely to have any impact on your health. If a lamp breaks, ventilate the room for 30 minutes and remove the parts, preferably with gloves. Put them in a sealed plastic bag and take it to your local waste facilities for recycling. Do not use a vacuum cleaner.

## Versions

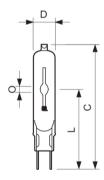






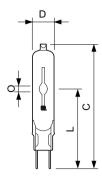
LPPR\_CDMTC-E\_0001-Product photo

## Dimensional drawing



Product	D (max)	0	L (min)	L (max)	L	C (max)
MASTERC CDM-TC Elite	15 mm	4.8 mm	51 mm	53 mm	52 mm	85 mm
35W/930 G8.5 1CT/12						
MASTERC CDM-TC Elite	15 mm	4.8 mm	51 mm	53 mm	52 mm	85 mm
35W/930 G8.5 1CT/12						
MASTERC CDM-TC Elite 35W/942	15 mm	5.2 mm	51 mm	53 mm	52 mm	85 mm
G8.5 1CT						
MASTERC CDM-TC Elite	15 mm	6 mm	51 mm	53 mm	52 mm	85 mm
50W/930 G8.5 1CT/12						
MASTERC CDM-TC Elite	15 mm	7.1 mm	51 mm	53 mm	52 mm	85 mm
50W/942 G8.5 1CT						
MASTERC CDM-TC Elite	15 mm	7.15 mm	51 mm	53 mm	52 mm	85 mm
70W/930 G8.5 1CT/12						
MASTERC CDM-TC Elite	15 mm	7.15 mm	51 mm	53 mm	52 mm	85 mm
70W/930 G8.5 1CT/12						
MASTERC CDM-TC Elite	15 mm	7.75 mm	51 mm	53 mm	52 mm	85 mm
70W/942 G8.5 1CT						

# Dimensional drawing



MASTERC CDM-TC Elite 15 mm 0.55 inch 4 mm 51 mm 53 mm 52 mm 85 mr 20W/830 G8.5 ICT/12	Product	D (max)	D	0	L (min)	L (max)	L	C (max)
20W/830 G8.5 1CT/12	MASTERC CDM-TC Elite	15 mm	0.55 inch	4 mm	51 mm	53 mm	52 mm	85 mm
	20W/830 G8.5 1CT/12							

General Information	
Cap-Base	G8.5
Operating Position	UNIVERSAL
Controls and Dimming	
Dimmable	No
Mechanical and Housing	
Bulb Finish	Clear
Bulb Shape	T14

# **Light Technical**

		Chromaticity Coordinate X	Chromaticity Coordinate Y		Correlated Color	Color	Luminous Efficacy	
Order Code	Full Product Name	(Nom)	(Nom)	Color Designation	Temperature (Nom)	_	(rated) (Nom)	Luminous Flux
928183405125	MASTERC CDM-TC Elite 20W/830	0.434	0.398	Warm White (WW)	3000 K	85	87 lm/W	1,750 lm
	G8.5 1CT/12							
928189105129	MASTERC CDM-TC Elite 35W/930	0.435	0.396	Warm White (WW)	3000 K	90	102 lm/W	-
	G8.5 1CT/12							
928189105131	MASTERC CDM-TC Elite 35W/930	0.434	0.398	Warm White (WW)	3000 K	90	102 lm/W	4,000 lm
	G8.5 1CT/12							
928193805131	MASTERC CDM-TC Elite 35W/942	0.371	0.366	Cool White (CW)	4200 K	90	97 lm/W	3,800 lm
	G8.5 1CT							
928189505129	MASTERC CDM-TC Elite 70W/930	0.435	0.396	Warm White (WW)	3000 K	90	107 lm/W	-
	G8.5 1CT/12							
928189505131	MASTERC CDM-TC Elite 70W/930	0.434	0.398	Warm White (WW)	3000 K	90	107 lm/W	7,800 lm
	G8.5 1CT/12							
928193905131	MASTERC CDM-TC Elite 70W/942	0.371	0.366	Cool White (CW)	4200 K	92	102 lm/W	7,450 lm
	G8.5 1CT							
928080115131	MASTERC CDM-TC Elite 50W/942	0.371	0.366	Cool White (CW)	4200 K	90	101 lm/W	5,050 lm
	G8.5 1CT							
928191805131	MASTERC CDM-TC Elite 50W/930	0.434	0.398	Warm White (WW)	3000 K	91	108 lm/W	5,400 lm
	G8.5 1CT/12							

# Operating and Electrical

		Voltage	Power
Order Code	Full Product Name	(Nom)	Consumption
928183405125	MASTERC CDM-TC Elite 20W/830	95 V	20.1 W
	G8.5 1CT/12		
928189105129	MASTERC CDM-TC Elite 35W/930	85 V	39.1 W
	G8.5 1CT/12		
928189105131	MASTERC CDM-TC Elite 35W/930	85 V	39.1 W
	G8.5 1CT/12		
928193805131	MASTERC CDM-TC Elite 35W/942	91 V	39.1 W
	G8.5 1CT		
928189505129	MASTERC CDM-TC Elite 70W/930	85 V	73.2 W
	G8.5 1CT/12		

		Voltage	Power
Order Code	Full Product Name	(Nom)	Consumption
928189505131	MASTERC CDM-TC Elite 70W/930	85 V	73.2 W
	G8.5 1CT/12		
928193905131	MASTERC CDM-TC Elite 70W/942	88 V	73.2 W
	G8.5 1CT		
928080115131	MASTERC CDM-TC Elite 50W/942	93 V	50.2 W
	G8.5 1CT		
928191805131	MASTERC CDM-TC Elite 50W/930	90 V	50.2 W
	G8.5 1CT/12		

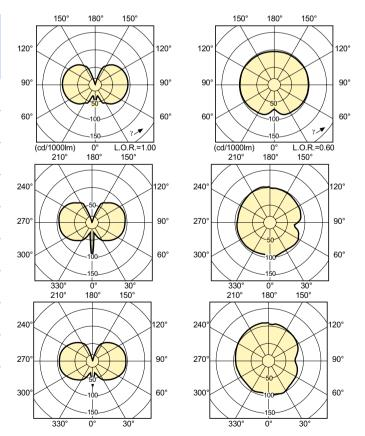
## Mechanical and Housing

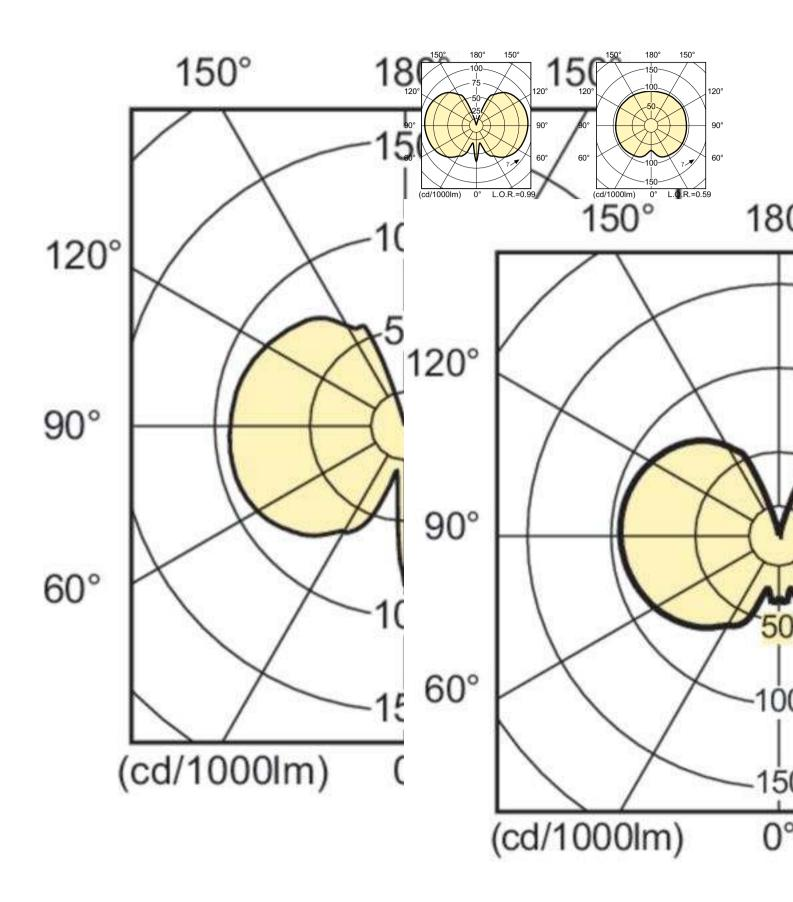
Order Code	Full Product Name	Bulb Material
928183405125	MASTERC CDM-TC Elite 20W/830 G8.5 1CT/12	UV-Block Quartz
928189105129	MASTERC CDM-TC Elite 35W/930 G8.5 1CT/12	-
928189105131	MASTERC CDM-TC Elite 35W/930 G8.5 1CT/12	-
928193805131	MASTERC CDM-TC Elite 35W/942 G8.5 1CT	-
928189505129	MASTERC CDM-TC Elite 70W/930 G8.5 1CT/12	-

Order Code	Full Product Name	Bulb Material
928189505131	MASTERC CDM-TC Elite 70W/930 G8.5 1CT/12	-
928193905131	MASTERC CDM-TC Elite 70W/942 G8.5 1CT	-
928080115131	MASTERC CDM-TC Elite 50W/942 G8.5 1CT	-
928191805131	MASTERC CDM-TC Elite 50W/930 G8.5 1CT/12	-

## **Approval and Application**

Order Code	Full Product Name	Energy Consumption kWh/1000 h	Mercury (Hg) Content (Max)	Mercury (Hg) Content (Nom)
928183405125	MASTERC CDM-TC Elite 20W/830 G8.5 1CT/12	21 kWh	3.5 mg	3.5 mg
928189105129	MASTERC CDM-TC Elite 35W/930 G8.5 1CT/12	43 kWh	-	4.7 mg
928189105131	MASTERC CDM-TC Elite 35W/930 G8.5 1CT/12	40 kWh	4.7 mg	4.7 mg
928193805131	MASTERC CDM-TC Elite 35W/942 G8.5 1CT	40 kWh	4.9 mg	4.9 mg
928189505129	MASTERC CDM-TC Elite 70W/930 G8.5 1CT/12	80 kWh	-	6.6 mg
928189505131	MASTERC CDM-TC Elite 70W/930 G8.5 1CT/12	74 kWh	6.6 mg	6.6 mg
928193905131	MASTERC CDM-TC Elite 70W/942 G8.5 1CT	74 kWh	6.6 mg	6.6 mg
928080115131	MASTERC CDM-TC Elite 50W/942 G8.5 1CT	51 kWh	5.7 mg	5.7 mg
928191805131	MASTERC CDM-TC Elite 50W/930 G8.5 1CT/12	51 kWh	6.6 mg	6.6 mg







© 2024 Signify Holding All rights reserved. Signify does not give any representation or warranty as to the accuracy or completeness of the information included herein and shall not be liable for any action in reliance thereon. The information presented in this document is not intended as any commercial offer and does not form part of any quotation or contract, unless otherwise agreed by Signify. All trademarks are owned by Signify Holding or their respective owners.