



Perfect sparkle, unrivalled efficiency

MASTERColour CDM-T Elite

Single-ended, very high-efficiency, long-life Ceramic Metal Halide discharge lamp producing crisp white sparkling light with high color rendering

Benefits

- High-intensity beam of crisp white sparkling light makes merchandise look
- Stable color and lumen output over life keeps your store attractive season after
- Lowest Total Cost of Ownership as a result of high efficacy (same light, less energy or same energy, more light) and long life

Features

- · Crisp white sparkling light
- · Excellent color rendering, with extra red
- High efficacy with unparalleled lumen maintenance
- \cdot Stable color performance over lifetime
- UV-blocking glass

Application

- · Accent and display lighting in retail
- · General and decorative indoor lighting
- · Outdoor area lighting

MASTERColour CDM-T Elite

Warnings and Safety

- · Use only in totally enclosed luminaire, even during testing (IEC61167, IEC 62035, IEC60598)
- $\boldsymbol{\cdot}$ The luminaire must be able to contain hot lamp parts if the lamp ruptures
- Use only with electronic control gear. 35W & 70W lamps may also use electromagnetic gear.
- · Control gear must include end-of-life protection (IEC61167, IEC 62035)
- A lamp breaking is extremely unlikely to have any impact on your health. If a lamp breaks, ventilate the room for 30 minutes and remove the parts, preferably with gloves. Put them in a sealed plastic bag and take it to your local waste facilities for recycling. Do not use a vacuum cleaner.

Versions





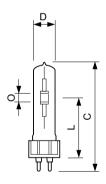


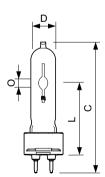
LPPR_CDM-T-E_0004-Product photo



LPPR_CDM-T-E_0006-Product photo

Dimensional drawing





Product	D (max)	0	L (min)	L (max)	L	C (max)
MASTERC CDM-T Elite 150W/930	20 mm	9 mm	55 mm	57 mm	56 mm	110 mm
G12 1CT/12						

Product	D (max)	0	L (min)	L (max)	L	C (max)
MASTERC CDM-T Elite 35W/930	20 mm	4.8 mm	55 mm	57 mm	56 mm	103 mm
G12 1CT/12						
MASTERC CDM-T Elite 35W/930	20 mm	4.8 mm	55 mm	57 mm	56 mm	103 mm
G12 1CT/12						
MASTERC CDM-T Elite 50W/930	20 mm	6 mm	55 mm	57 mm	56 mm	103 mm
G12 1CT/12						
MASTERC CDM-T Elite 70W/930	20 mm	7.15 mm	55 mm	57 mm	56 mm	103 mm
G12 1CT/12						
MASTERC CDM-T Elite 70W/930	20 mm	7.15 mm	55 mm	57 mm	56 mm	103 mm
G12 1CT/12						

MASTERColour CDM-T Elite

G12
Warm White (WW)
3000 K
No
Clear
T19

General Information

Order Code	Full Product Name	Operating Position
21312915	MASTERC CDM-T ELITE 150W/930 G12 1CT/12	P10
48451700	MASTERColour CDM-T Elite 35W/930 G12 1CT/12	UNIVERSAL
91137400	MasterC CDM-T Elite 35W/930 G12 1CT/12	UNIVERSAL

Order Code	Full Product Name	Operating Position
48455500	MASTERColour CDM-T Elite 70W/930 G12 1CT/12	UNIVERSAL
91141100	MASTERColour CDM-T Elite 70W/930 G12 1CT/12	UNIVERSAL
93060300	MASTERColour CDM-T Elite 50W/930 G12 1CT/12	UNIVERSAL

Light Technical

		Chromaticity	Chromaticity	Color rendering	Luminous Efficacy (rated)	
Order Code	Full Product Name	Coordinate X (Nom)	Coordinate Y (Nom)	index (CRI)	(Nom)	Luminous Flux
21312915	MASTERC CDM-T ELITE 150W/930 G12 1CT/12	0.434	0.398	92	98 lm/W	14,600 lm
48451700	MASTERColour CDM-T Elite 35W/930 G12 1CT/12	0.435	0.395	90	98 lm/W	-
91137400	MasterC CDM-T Elite 35W/930 G12 1CT/12	0.434	0.398	90	98 lm/W	4,050 lm
48455500	MASTERColour CDM-T Elite 70W/930 G12 1CT/12	0.435	0.396	90	103 lm/W	-
91141100	MASTERColour CDM-T Elite 70W/930 G12 1CT/12	0.434	0.398	90	103 lm/W	7,800 lm
93060300	MASTERColour CDM-T Elite 50W/930 G12 1CT/12	0.434	0.398	90	108 lm/W	5,450 lm

Operating and Electrical

		Voltage	Power
Order Code	Full Product Name	(Nom)	Consumption
21312915	MASTERC CDM-T ELITE 150W/930	92 V	150.1 W
	G12 1CT/12		
48451700	MASTERColour CDM-T Elite 35W/930	85 V	39.1 W
	G12 1CT/12		
91137400	MasterC CDM-T Elite 35W/930 G12	85 V	39.1 W
	1CT/12		

		Voltage	Power
Order Code	Full Product Name	(Nom)	Consumption
48455500	MASTERColour CDM-T Elite 70W/930	85 V	73.2 W
	G12 1CT/12		
91141100	MASTERColour CDM-T Elite 70W/930	85 V	73.2 W
	G12 1CT/12		
93060300	MASTERColour CDM-T Elite 50W/930	90 V	50.2 W
	G12 1CT/12		

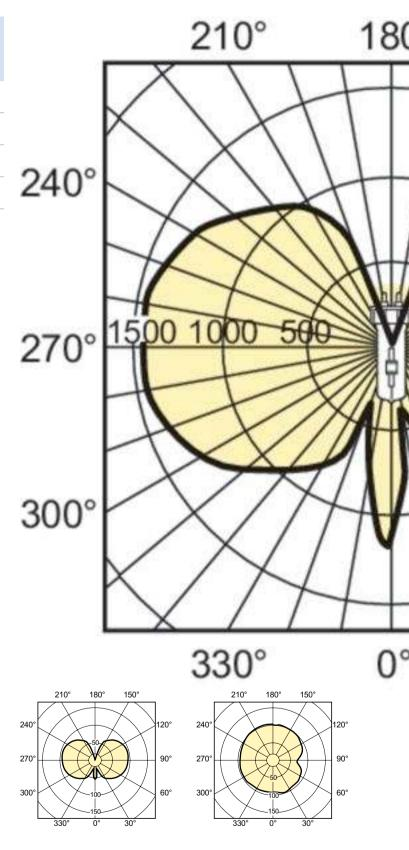
Approval and Application

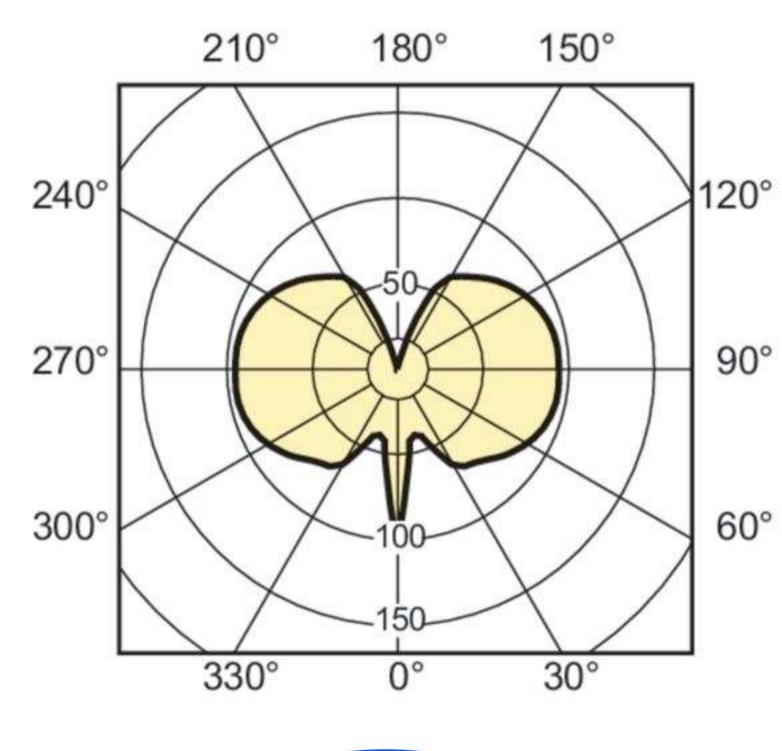
			Mercury	Mercury
		Energy	(Hg)	(Hg)
		Consumption	Content	Content
Order Code	Full Product Name	kWh/1000 h	(Max)	(Nom)
21312915	MASTERC CDM-T ELITE	151 kWh	9.5 mg	9.5 mg
	150W/930 G12 1CT/12			

			Mercury	Mercury
		Energy	(Hg)	(Hg)
		Consumption	Content	Content
Order Code	Full Product Name	kWh/1000 h	(Max)	(Nom)
Order Code 48451700	MASTERColour CDM-T Elite	43 kWh	(Max)	(Nom) 4.7 mg

MASTERColour CDM-T Elite

Order Code	Full Product Name	Energy Consumption kWh/1000 h	Mercury (Hg) Content (Max)	Mercury (Hg) Content (Nom)
91137400	MasterC CDM-T Elite 35W/930 G12 1CT/12	40 kWh	4.7 mg	4.7 mg
48455500	MASTERColour CDM-T Elite 70W/930 G12 1CT/12	80 kWh	-	6.6 mg
91141100	MASTERColour CDM-T Elite 70W/930 G12 1CT/12	74 kWh	6.6 mg	6.6 mg
93060300	MASTERColour CDM-T Elite 50W/930 G12 1CT/12	51 kWh	6.6 mg	6.6 mg







© 2024 Signify Holding All rights reserved. Signify does not give any representation or warranty as to the accuracy or completeness of the information included herein and shall not be liable for any action in reliance thereon. The information presented in this document is not intended as any commercial offer and does not form part of any quotation or contract, unless otherwise agreed by Signify. All trademarks are owned by Signify Holding or their respective owners.