



Product Description

MASTERColour CDM-T Elite

Single-ended, high-efficiency Ceramic Metal Halide discharge lamp

Benefits

- High-intensity beam of crisp white sparkling light makes merchandise look irresistible
- Outstanding rendering of displayed merchandise due to high colour rendering (Ra 90) in combination with high lumen output; best offer in the market for 'enhancing merchandize'
- Stable color and lumen output over life keeps your store attractive season after season
- Excellent colour quality, which remains stable over lifetime
- Lowest Total Cost of Ownership as a result of high efficacy (same light, less energy or same energy, more light) and long life
- \cdot Light output over lifetime maintains display brightness
- $\boldsymbol{\cdot}$ High efficacy and long lifetime for lowest operating costs and low heat generation
- · Relatively low heat generation enhances comfort for shoppers and staff
- UV Block for reduced fading risk of merchandise

MASTERColour CDM-T Elite

Features

- · Crisp white sparkling light
- · Crisp white light
- \cdot Excellent color rendering, with extra red
- · Excellent colour rendering (Ra 90)
- · High efficacy with unparalleled lumen maintenance
- · Reliable lifetime performance
- · Stable color performance over lifetime
- · Stable colour performance during lifetime
- · UV-blocking glass
- · Increased light output compared with regular MASTERColour lamps
- · Improved maintenance compared with regular MASTERColour lamps
- · Burning position for
- · CDM Elite-T 35W: vertical +/- 60 degrees
- · CDM Elite-T 70W: universal

Application

- · Accent and display lighting in retail
- · Accent and display lighting with a sparkling effect, excellent solution for Retail
- · General and decorative indoor lighting
- · Decorative outdoor floodlighting
- · Outdoor area lighting

Warnings and Safety

- · Use only in totally enclosed luminaire, even during testing (IEC61167, IEC 62035, IEC60598)
- · Use only in totally enclosed luminaire, even during testing (IEC61167, IEC 62035, IEC60598)
- · The luminaire must be able to contain hot lamp parts if the lamp ruptures
- The luminaire must be able to contain hot lamp parts if the lamp ruptures
- Use only with electronic control gear. 35W & 70W lamps may also use electromagnetic gear.
- \cdot Use only with electronic control gear. 35W & 70W lamps may also use electromagnetic gear.
- · Control gear must include end-of-life protection (IEC61167, IEC 62035)
- · Control gear must include end-of-life protection (IEC61167, IEC 62035)
- A lamp breaking is extremely unlikely to have any impact on your health. If a lamp breaks, ventilate the room for 30 minutes and remove the parts, preferably with gloves. Put them in a sealed plastic bag and take it to your local waste facilities for recycling. Do not use a vacuum cleaner.
- A lamp breaking is extremely unlikely to have any impact on your health. If a lamp breaks, ventilate the room for 30 minutes and remove the parts, preferably with gloves. Put them in a sealed plastic bag and take it to your local waste facilities for recycling. Do not use a vacuum cleaner.

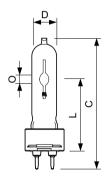
MASTERColour CDM-T Elite

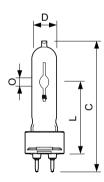
Versions



LPPR CDM-T 0005

Dimensional drawing





General Information	
Cap-Base	G12
Operating Position	UNIVERSAL
Controls and Dimming	
Dimmable	No
Mechanical and Housing	
Bulb Finish	Clear
Bulb Shape	T19

Product	D (max) D	0	L (min)	L (max)	L	C (max)
MASTERC CDM-T Elite 20W/830	20 mm	4 mm	55 mm	57 mm	56 mm	103 mm
G12 1CT/12						

Product	D (max)	0	L (min)	L (max)	L	C (max)
MASTERC CDM-T Elite 35W/930	20 mm	4.8 mm	55 mm	57 mm	56 mm	103 mm
G12 1CT/12						
MASTERC CDM-T Elite 35W/942	20 mm	5.2 mm	55 mm	57 mm	56 mm	103 mm
G12 1CT						

Light Technical

MASTERColour CDM-T Elite

		Chromaticity	Chromaticity			Color		
		Coordinate X	Coordinate Y		Correlated Color	rendering	Luminous Efficacy	
Order Code	Full Product Name	(Nom)	(Nom)	Color Designation	Temperature (Nom)	index (CRI)	(rated) (Nom)	Luminous Flux
928183305125	MASTERC CDM-T Elite	0.434	0.398	Warm White (WW)	3000 K	84	90 lm/W	1,800 lm
	20W/830 G12 1CT/12							
928185205131	MASTERC CDM-T Elite	0.434	0.398	Warm White (WW)	3000 K	90	98 lm/W	4,050 lm
	35W/930 G12 1CT/12							
928193605131	MASTERC CDM-T Elite	0.371	0.366	Cool White (CW)	4200 K	90	98 lm/W	3,850 lm
	35W/942 G12 1CT							

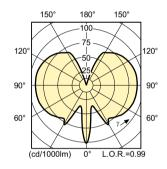
Operating and Electrical

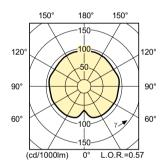
		Voltage	Power
Order Code	Full Product Name	(Nom)	Consumption
928183305125	MASTERC CDM-T Elite 20W/830	95 V	20.1 W
	G12 1CT/12		
928185205131	MASTERC CDM-T Elite 35W/930	85 V	39.1 W
	G12 1CT/12		

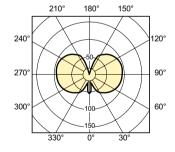
		Voltage	Power
Order Code	Full Product Name	(Nom)	Consumption
928193605131	MASTERC CDM-T Elite 35W/942	90 V	39.1 W
	G12 1CT		
	G12 1CT		

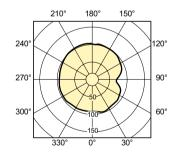
Approval and Application

		Energy	Mercury	Mercury
		Consumption	(Hg) Content	(Hg) Content
Order Code	Full Product Name	kWh/1000 h	(Max)	(Nom)
928183305125	MASTERC CDM-T Elite	21 kWh	3.5 mg	3.5 mg
	20W/830 G12 1CT/12			
928185205131	MASTERC CDM-T Elite	40 kWh	4.7 mg	4.7 mg
	35W/930 G12 1CT/12			
928193605131	MASTERC CDM-T Elite	40 kWh	4.9 mg	4.9 mg
	35W/942 G12 1CT			











© 2023 Signify Holding All rights reserved. Signify does not give any representation or warranty as to the accuracy or completeness of the information included herein and shall not be liable for any action in reliance thereon. The information presented in this document is not intended as any commercial offer and does not form part of any quotation or contract, unless otherwise agreed by Signify. All trademarks are owned by Signify Holding or their respective owners.