



The easiest switch to comfortable white light

MASTER CityWhite CDO-TT

Ceramic metal halide lamp with clear tubular outer bulb shape, used in outdoor offering pleasant white light

Benefits

- · White warm colour impression providing comfort and safety
- · Easy upgrade from SON to white light without additional cost
- Flexible light levels and reduced energy consumption possible via dimming option

Features

- · High-quality white light
- $\boldsymbol{\cdot}$ Directly retrofit on HPS (SON/NAV) installations for upgrade from yellow to white light
- "Plus" concept with high efficacy translates into high light output and improved lumen maintenance
- · Good colour rendering and harmonized warm white colour temperature
- · Dimmable

Application

• Beautification and functional lighting for City centers, shopping centers and pedestrian areas, residential areas, road lighting and floodlighting

Warnings and Safety

- $\cdot \text{ Use only in totally enclosed luminaire, even during testing (IEC61167, IEC 62035, IEC60598)}\\$
- The luminaire must be able to contain hot lamp parts if the lamp ruptures
- · Lamps may use electronic or electromagnetic control gear
- · Control gear must include end-of-life protection (IEC61167, IEC 62035)

MASTER CityWhite CDO-TT

Versions





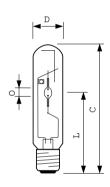


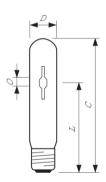
LPPR CDO-TT 0002



LPPR CDO-TT 0004

Dimensional drawing





| General Information | |
|------------------------|-----------|
| Operating Position | UNIVERSAL |
| | |
| Controls and Dimming | |
| Dimmable | Yes |
| | |
| Mechanical and Housing | |
| Bulb Finish | Clear |

General Information

| Product | D (max) | 0 | L | C (max) |
|--|---------|-------|--------|---------|
| MASTER CityWh CDO-TT Plus 150W/828 E40 | 47 mm | 10 mm | 132 mm | 211 mm |
| MASTER CityWh CDO-TT Plus 150W/942 E40 | 46 mm | 10 mm | 132 mm | 211 mm |

| Product | D (max) | 0 | L | C (max) |
|---------------------------------------|---------|---------|--------|---------|
| MASTER CityWh CDO-TT Plus 70W/828 E27 | 36 mm | 7.15 mm | 102 mm | 156 mm |
| MASTER CityWh CDO-TT Plus 70W/942 E27 | 36 mm | 7.75 mm | 102 mm | 156 mm |

MASTER CityWhite CDO-TT

| Order Code | Full Product Name | Cap-Base |
|--------------|--|----------|
| 928082619230 | MASTER CityWh CDO-TT Plus 70W/942 E27 | E27 |
| 928082519230 | MASTER CityWh CDO-TT Plus 150W/942 E40 | E40 |

| Order Code | Full Product Name | Cap-Base |
|--------------|--|----------|
| 928082019235 | MASTER CityWh CDO-TT Plus 70W/828 E27 | E27 |
| 928082219231 | MASTER CityWh CDO-TT Plus 150W/828 E40 | E40 |

Light Technical

| | | Chromaticity | Chromaticity | | | Color | | |
|--------------|---------------------------|--------------|--------------|-------------------|-------------------|-------------|-------------------|---------------|
| | | Coordinate X | Coordinate Y | | Correlated Color | rendering | Luminous Efficacy | |
| Order Code | Full Product Name | (Nom) | (Nom) | Color Designation | Temperature (Nom) | index (CRI) | (rated) (Nom) | Luminous Flux |
| 928082619230 | MASTER CityWh CDO-TT Plus | 0.371 | 0.366 | Cool White (CW) | 4200 K | 90 | 101 lm/W | 7,500 lm |
| | 70W/942 E27 | | | | | | | |
| 928082519230 | MASTER CityWh CDO-TT Plus | 0.371 | 0.366 | Cool White (CW) | 4200 K | 91 | 107 lm/W | 16,100 lm |
| | 150W/942 E40 | | | | | | | |
| 928082019235 | MASTER CityWh CDO-TT Plus | 0.447 | 0.4 | Warm White (WW) | 2800 K | 86 | 105 lm/W | 7,750 lm |
| | 70W/828 E27 | | | | | | | |
| 928082219231 | MASTER CityWh CDO-TT Plus | 0.447 | 0.4 | Warm White (WW) | 2800 K | 87 | 110 lm/W | 16,400 lm |
| | 150W/828 E40 | | | | | | | |

Operating and Electrical

| Order Code | Full Product Name | Voltage (Nom) | Power Consumption |
|--------------|---------------------------|---------------|-------------------|
| 928082619230 | MASTER CityWh CDO-TT Plus | 96 V | 74.0 W |
| | 70W/942 E27 | | |
| 928082519230 | MASTER CityWh CDO-TT Plus | 97 V | 150.0 W |
| | 150W/942 E40 | | |

| Order Code | Full Product Name | Voltage (Nom) | Power Consumption |
|--------------|---------------------------|---------------|-------------------|
| 928082019235 | MASTER CityWh CDO-TT Plus | 91 V | 73.5 W |
| | 70W/828 E27 | | |
| 928082219231 | MASTER CityWh CDO-TT Plus | 99 V | 148.5 W |
| | 150W/828 E40 | | |

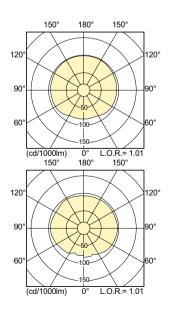
Mechanical and Housing

| Order Code Full Product Name | | Bulb Shape |
|------------------------------|--|------------|
| 928082619230 | MASTER CityWh CDO-TT Plus 70W/942 E27 | T35 |
| 928082519230 | MASTER CityWh CDO-TT Plus 150W/942 E40 | T46 |

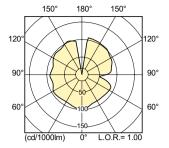
| Order Code | Full Product Name | Bulb Shape |
|--------------|--|------------|
| 928082019235 | MASTER CityWh CDO-TT Plus 70W/828 E27 | T35 |
| 928082219231 | MASTER CityWh CDO-TT Plus 150W/828 E40 | T46 |

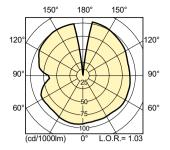
Approval and Application

| | • • | _ | | |
|--------------|-------------------|-------------|--------------|--------------|
| | | Energy | Mercury | Mercury |
| | | Consumption | (Hg) Content | (Hg) Content |
| Order Code | Full Product Name | kWh/1000 h | (Max) | (Nom) |
| 928082619230 | MASTER CityWh | 74 kWh | 6.6 mg | 6.6 mg |
| | CDO-TT Plus | | | |
| | 70W/942 E27 | | | |
| 928082519230 | MASTER CityWh | 150 kWh | 13 mg | 12.6 mg |
| | CDO-TT Plus | | | |
| | 150W/942 E40 | | | |
| 928082019235 | MASTER CityWh | 74 kWh | 7.8 mg | 7.8 mg |
| | CDO-TT Plus | | | |
| | 70W/828 E27 | | | |
| 928082219231 | MASTER CityWh | 149 kWh | 15.8 mg | 15.8 mg |
| | CDO-TT Plus | | | |
| | 150W/828 E40 | | | |
| | | | | |



MASTER CityWhite CDO-TT







© 2024 Signify Holding All rights reserved. Signify does not give any representation or warranty as to the accuracy or completeness of the information included herein and shall not be liable for any action in reliance thereon. The information presented in this document is not intended as any commercial offer and does not form part of any quotation or contract, unless otherwise agreed by Signify. All trademarks are owned by Signify Holding or their respective owners.