PHILIPS Lighting



Product Description

SON-T

High Pressure Sodium lamp with clear tubular outer bulb

Benefits

• SON-T is a cost-efficient and reliable solution in High Pressure Sodium

Features

- Clear tubular outer bulb
- High luminous efficacy
- · Robust construction is vibration- and shock-resistant leading to a reliable life
- Dimming possible with dedicated gear

Application

- \cdot Road and residential lighting
- \cdot Decorative floodlighting
- Commercial and industrial applications
- Recreational sports facilities indoor and outdoor

Warnings and Safety

- Control gear must include end-of-life protection (IEC60662, IEC 62035)
- A lamp breaking is extremely unlikely to have any impact on your health. If a lamp breaks, ventilate the room for 30 minutes and remove the parts, preferably with gloves. Put them in a sealed plastic bag and take it to your local waste facilities for recycling. Do not use a vacuum cleaner.

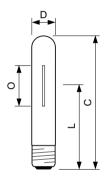
SON-T

Versions



LPPR SON-T E40

Dimensional drawing



General Information	
Cap-Base	E40
Operating Position	UNIVERSAL
Light Technical	
Correlated Color Temperature (Nom)	2000 K
Color rendering index (CRI)	-
Operating and Electrical	
Voltage (Nom)	100 V
Controls and Dimming	
Dimmable	Yes
Mechanical and Housing	
Bulb Finish	Clear

Light Technical

Order Code	Full Product Name	Luminous Efficacy (rated) (Nom)
18412245	SON-T 1000W E40 1SL/4	130 lm/W
21270600	SON-T 150W E E40 SL/12	98 lm/W
21288100	SON-T 250W E E40 SL/12	110 lm/W

Order Code	Full Product Name	Luminous Efficacy (rated) (Nom)
21292800	SON-T 400W E E40 1SL/12	123 lm/W
21060945	SON-T 1000W E E40 1SL/4	130 lm/W

Product	D (max)	0	L	C (max)
SON-T 1000W E E40 1SL/4	66 mm	145 mm	240 mm	390 mm
SON-T 1000W E40 1SL/4	66 mm	153 mm	240 mm	390 mm
SON-T 150W E E40 SL/12	47 mm	58 mm	132 mm	209 mm
SON-T 250W E E40 SL/12	47 mm	66 mm	158 mm	255 mm
SON-T 400W E E40 SL/12	47 mm	82 mm	175 mm	286 mm

Operating and Electrical

Order Code	Full Product Name	Power Consumption
18412245	SON-T 1000W E40 1SL/4	960.0 W
21270600	SON-T 150W E E40 SL/12	153 W
21288100	SON-T 250W E E40 SL/12	255 W

Order Code	Full Product Name	Power Consumption
21292800	SON-T 400W E E40 1SL/12	392.0 W
21060945	SON-T 1000W E E40 1SL/4	960.0 W

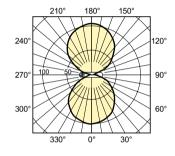
Mechanical and Housing

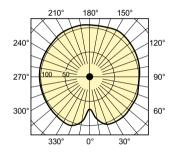
Order Code	Full Product Name	Bulb Shape
18412245	SON-T 1000W E40 1SL/4	T65
21270600	SON-T 150W E E40 SL/12	T46
21288100	SON-T 250W E E40 SL/12	T46

Order Code	Full Product Name	Bulb Shape
21292800	SON-T 400W E E40 1SL/12	T46
21060945	SON-T 1000W E E40 1SL/4	Т65

Approval and Application

		Energy Consumption	Mercury (Hg)
Order Code	Full Product Name	kWh/1000 h	Content (Nom)
18412245	SON-T 1000W E40 1SL/4	1,056 kWh	23 mg
21270600	SON-T 150W E E40 SL/12	162 kWh	20.4 mg
21288100	SON-T 250W E E40 SL/12	275 kWh	20.4 mg
21292800	SON-T 400W E E40 1SL/12	431 kWh	24.5 mg
21060945	SON-T 1000W E E40 1SL/4	1,056 kWh	22.65 mg







© 2024 Signify Holding All rights reserved. Signify does not give any representation or warranty as to the accuracy or completeness of the information included herein and shall not be liable for any action in reliance thereon. The information presented in this document is not intended as any commercial offer and does not form part of any quotation or contract, unless otherwise agreed by Signify. All trademarks are owned by Signify Holding or their respective owners.