





Philips Group Cabinet
Control enables
customers to manage
their lighting
installation and
energy usage. A
retrofittable modular
solution enabling
decision-making with
insights

Group Cabinet Control

Philips Group Cabinet Control enables remote grouping, monitoring, and controlling of diverse outdoor luminaires. Customers can control their lighting installations, through a retrofitted modular cabinet solution at the electrical cabinet. Supports optimized energy consumption and manages KPIs better. The solution autonomously executes complex tasks based on the configurations. The Controller can automatically switch between different available communications carriers to provide stable and reliable communications to Interact application(s).

Benefits

- · A modular solution which can be retrofitted at the existing electrical cabinet
- · Customer controlled connected cabinet and lighting installation
- · Can be hosted on-premise or in cloud

Features

- · Central switching (on/off) of a whole group of lighting points
- · Under/over voltage supply detection
- · Cabinet door 'open' detection
- · Mains power failure alarm
- Includes centralized switching from either a central schedule astro-clock, a photocell or an external trigger signal.
- · Flexible to connect with any compatible RS485 energy meter
- · Scalable across 2G (GPRS)/3G/4G and Ethernet connectivity
- Built in GPS for accurate positioning (Gen. 3 onwards)
- · Future-proof, upgradeable system
- Wide operating voltage range from 120-277V makes the controller to be used in wide geographical locations.

Application

- · Road and Street
- · Arena and Sports
- Tunnel

Warnings and Safety

- · Refer to Documentation portal for all technical documents (https://www.partner.portal.signify.com/)
- · Check the local LTE band applicable before placing an order for the controller
- No UL certification in Gen3 controller and modules
- Update forecast for Gen3 in Koolog tool to ensure on-time delivery for projects

Versions



Coded Mains Receiver Adaptor









Coded Mains Transformer LL

Versions







LFC7590 Surge Guard



LCU7591 Leak Coil



LFC7510 Current

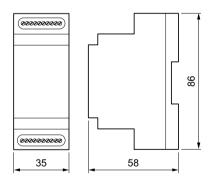



LFC7520 Switch




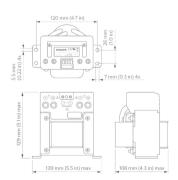
LCU7590 3 Phase Coil

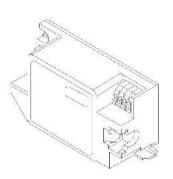
Dimensional drawing



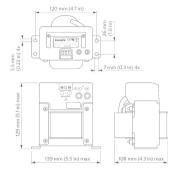


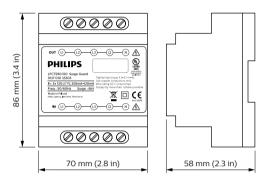


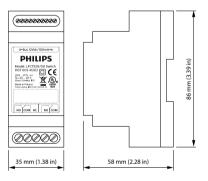





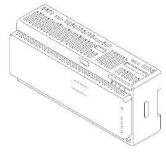
Dimensional drawing
















Product details

Coded Mains Receiver LN



Coded Mains Transmitter



Product details

LFC7590/00 Surge Guard front





© 2024 Signify Holding All rights reserved. Signify does not give any representation or warranty as to the accuracy or completeness of the information included herein and shall not be liable for any action in reliance thereon. The information presented in this document is not intended as any commercial offer and does not form part of any quotation or contract, unless otherwise agreed by Signify. All trademarks are owned by Signify Holding or their respective owners.